

Screening Programmes

Sickle Cell & Thalassaemia

A parent's guide to managing sickle cell disease If you are told your child has sickle cell disease you will probably have lots of questions. In this book we will describe what sickle cell disease is, the different types, treatments available and offer practical advice on living with and supporting a child with sickle cell disease.

All rights reserved. No reproduction or transmission of this publication may be made without prior permission of the authors in accordance with the provision of the Copyright, Designs and Patent Act 1988. Permission should be sought for the use of the content and design from the Brent Sickle Cell & Thalassaemia Centre.

© 1st Edition 1997, Brent Sickle Cell & Thalassaemia Centre, London SBN 0 9531902 0 X

© 2nd Edition 2006, Brent Sickle Cell & Thalassaemia Centre, London ISBN 0 9531902 7 7

© 3rd Edition 2012, Brent Sickle Cell & Thalassaemia Centre, London ISBN 0 9531902 9 3

1st edition funded by The Department of Health, 2nd and 3rd edition funded by the NHS Sickle Cell & Thalassaemia Screening Programme, London

Copies of this book and other resources can be downloaded from the NHS Sickle Cell & Thalassaemia Screening Programme website: sct.screening.nhs and the Brent Sickle Cell & Thalassaemia Centre website: www.sickle-thal.nwlh.nhs.uk

This book is likely to be reviewed in 2017

Managing and treatments

What's inside?

- 8 Authors
- 8 Acknowledgements
- 9 Foreword

Part 1

12 What is sickle cell disease?

- 12 What causes the cells to sickle?
- 13 How did my child get sickle cell disease?

14 Types of sickle cell disease

14 Sickle cell anaemia (HbSS)

- 14 Sickle haemoglobin C disease (HbSC)
- 14 Sickle beta thalassaemia disease (HbS/β thalassaemia)
- 15 Sickle haemoglobin with hereditary persistence of fetal haemoglobin (S/HPFH)
- 15 Sickle haemoglobin D disease (HbSD)
- 15 Sickle haemoglobin E disease (HbSE)
- 15 Sickle haemoglobin O-Arab disease (HbSO^{Arab})
- 15 Other unusual haemoglobins



Picture drawn by Dahlia Jusu, aged 13 years

16 Sickle haemoglobin carrier and those carrying other unusual haemoglobins

17 Why did sickle cell first occur and who does it affect?

17 The effects of sickle cell disease

- 17 How does sickle cell affect children?
 - Anaemia
 - Jaundice
 - Physical growth and development
 - Enlarged spleen
 - Painful episode
 - Bedwetting (nocturnal enuresis)
- 20 Will my child have all these signs and symptoms?

20 What can I do to keep my child well?

- 20 Diet and nutrition
- 22 What about giving extra vitamins or iron supplements?
- 23 Avoiding things which may trigger an illness
 - Infection
 - Adequate fluids
 - Extremes of cold and heat (temperature)
 - Stress and anxiety
 - Physical exertion

24 Common ailments – effect on children with sickle cell disease

- 24 Coughs and colds (upper respiratory tract infections)
- 24 Influenza (flu)
- 25 Diarrhoea and vomiting

- 25 Urine infection
- 25 Headaches
- 25 Rashes
- 25 Asthma

26 Immunisations and preventative medications

- Penicillin
- 27 Routine childhood immunisations
- 27 Other immunisations
 - Pneumovax
 - ACWY
 - Hepatitis B
 - Influenza (flu)

28 Managing your child when away from home

- 28 Carers, child minders and nurseries
- 29 Your child in school
 - Educational progress
- 31 Travelling and going abroad
 - Malaria prevention and medication
 - Travel vaccinations
 - Other medications whilst abroad
 - Travel insurance
 - Medical reports and documents to take with you
 - Care whilst travelling
 - Preventing an illness whilst abroad
 - Checklist before you travel

34 Visiting the hospital outpatient clinic

- 35 Why does my child need to go to clinic?
 - Getting information and support

- Having blood tests and other investigations
- 36 Contact between the hospital clinic and your child's GP.

Part 2

40 Managing an illness at home

- 40 Fever
- 40 Thermometers
 - How to use a digital rod thermometer
 - How to use a forehead tape thermometer
- 41 What to do if your child has a raised temperature
- 42 Managing sickle cell pain at home
 - Giving painkillers (analgesics)
 - Extra fluids
 - Warm baths
 - Using warm moist towels or heat pads
 - Massage
 - Quiet play and distraction
- 43 When to seek medical and nursing help

44 Some medical problems

- 44 Painful episodes
- 45 Sudden enlargement of the spleen (acute splenic sequestration)
- 45 Parvovirus B19 infection
- 45 Chest infection and acute chest syndrome
- 45 Painful hip (avascular necrosis of the femoral head)
- 46 Infection in the bone (osteomyelitis)

- 46 Blood in the urine (haematuria)
- 46 Gallstones
- 46 Painful erection of the penis (priapism)
- 47 Stroke
 - Silent stroke
- 47 Eye problems
- 47 Headaches

48 Medical Emergencies

48 Situations when your child needs to be seen by a doctor straight away

48 What to expect if your child is admitted to hospital

- 48 Getting to know the children's ward
- 49 Some things that may help you
- 50 Common reasons for hospital admission
 - Pain relief
 - Receiving other medications
 - Intravenous fluids (drip)
 - Medical investigations
 - Blood transfusion
- 51 Going home after a hospital admission

52 Blood transfusion

- 53 Types of blood transfusion
- 53 Blood transfusion before an operation
- 53 Blood safety
- 53 Religion and blood transfusion
- 54 Managing iron overload

54 Developments in the management of sickle cell disease

- 55 Hydroxyurea (also called hydroxycarbamide)
- 55 Bone marrow transplantation (BMT) (also called stem cell transplantation)
- 56 Gene therapy

56 Medical tests and what they mean

- 56 Blood tests
 - Haemoglobin electrophoresis
 - Alpha thalassaemia trait test
 - Reticulocyte count
 - Blood chemistry
 - Glucose 6 phosphate dehydrogenase (G6PD) deficiency test
- 57 Urine test
- 57 X-rays and scans
 - Chest X-ray
 - Bone X-ray
 - Ultrasound scan of the abdomen
 - Echocardiogram
 - CT scan
 - MRI scan
 - Transcranial Doppler scan

Part 3

62 Feelings and family relationships

- 62 How you may feel when told that your child has sickle cell disease
- 62 Public attitude to sickle cell disease
- 63 Who can help?

- 64 Your young child with sickle cell disease
- 65 Your teenager (adolescent) with sickle cell disease
- 65 Coping with sickle cell disease
- 65 Brothers and sisters
 - How to manage brothers' and sisters' feelings?
- 66 Dealing with grandparents and other family members

66 Practical issues for coping

- 66 Forward planning
- 67 The working parent
- 67 Questions which parents often ask about employment issues
- 70 Social care and welfare rights

71 Pregnancy and future births

- 71 What are the chances of having another child with sickle cell disease?
- 71 How do we find out which type of haemoglobin my partner and I have?
- 71 What can our child inherit?
- 78 Can a pregnancy be tested before birth?
- 78 Types of prenatal diagnosis tests
 - Chorionic villus sample (CVS)
 - Amniocentesis
- 78 What if the result shows that the fetus has sickle cell disease?
- 80 What will happen after birth?
- 80 Pre-implantation genetic diagnosis

81 Questions parents often ask

Part 4

- 90 Health and social care workers
- 95 Role of sickle cell and thalassaemia centres

96 Voluntary organisations

- 96 Local support groups
- 96 Organisation for Sickle Cell Anaemia Research (OSCAR)
- 96 The Sickle Cell Society (SCS)
- 97 United Kingdom Thalassaemia Society (UKTS)
- 97 Membership of voluntary organisations
- 98 All Party Parliamentary Group

98 Glossary of terms and abbreviations

102 Useful addresses

- 102 National sickle cell & thalassaemia centres & services
 - Greater London
 - Outside London
- 107 Voluntary Organisations
 - Local voluntary organisations
 - National voluntary organisations
- 108 Regional genetic centres in the UK
 - Greater London
 - Outside London
- 110 Other useful contacts
- 111 Useful reading & other resources
- **112 Useful websites**

112 Appendix 1

112 National standards for the care of children with sickle cell disease

114 Index

Authors

Dr Lola Oni, OBE, Specialist Nurse Consultant/ Service Director/ Lecturer, Brent Sickle Cell and Thalassaemia Centre, NW London Hospitals NHS Trust, London.

Dr Moira Dick, Consultant Community Paediatrician, Guys & St Thomas Foundation Trust, King's College Hospital, London.

Joan Walters, Senior Nurse Practitioner Lecturer Child Health / Paediatric Haematology, King's College Hospital and Florence Nightingale School of Nursing & Midwifery, King's College, London.

Dr David Rees, Consultant Paediatric Haematologist, King's College Hospital, London.

Other members of the project

Elaine Beresford, Specialist Social Worker

Iyamide Thomas, Regional Care Adviser, Sickle Cell Society, UK.

Acknowledgements

We thank the NHS Sickle Cell & Thalassaemia Screening Programme for funding this third edition of A parent's guide. Special thanks to the children with sickle cell disease, their parents and families for inspiring the team to write the original book, which has become a crucial resource for parents and those caring for children with sickle cell disease. We hope the information in this book will continue to encourage and empower you. We also thank all the children who participated in our children's drawing competition and the winners are: 1st Prize Dahlia Josu aged 13 years; 2nd Prize Chidera Eggerue aged 17 years; 3rd Prize Gracedo Lelo aged 11 years and a prize also to Tiarrah Bird aged 8; their pictures are used for illustrations in this book. Special thanks to the world-famous boy band JLS, for contributing to the gifts awarded to winners of the children's drawing competition.

Foreword

Perhaps you have just been told that your newborn baby or older child has sickle cell disease and have learnt that it is an inherited condition which affects the blood. Like most parents when given such news you may feel shock, and be confused, angry or afraid. Often parents cannot believe the news and may feel responsible or blame themselves for 'giving' their child a disease. They may not know what to say to relatives and friends. They are bewildered about how to care for their child and what to expect in future.

Such feelings are natural to all parents when their child has been found to have an inherited condition, whether it is sickle cell or any other inherited disease. We hope that this handbook will help you come to terms with some of these feelings and help you to learn more about sickle cell disease so that you will feel confident about looking after your child and will know how and what to tell relatives and friends. You may be living in an area where there are few people with sickle cell disease and your local healthcare professionals may not have cared for many people with this condition. If that is the case, it is worth mentioning this book, or taking it with you when you consult the health team, especially on your first visit. This guidebook and other useful reading materials are available on and can be downloaded from the NHS Sickle Cell and Thalassaemia Screening Programme website and the Brent Centre website which are listed on pages 102 and 111.

You may have been told frightening things about sickle cell disease or may know a friend or member of your family who has the condition. Sickle cell disease is very variable and affects people in different ways, even people in the same family, born of the same parents, so do not assume that how it affected the person you know or knew is how it will affect your child. There are quite a lot of myths and popular misconceptions about sickle cell disease. We hope that this handbook will dispel some of these by giving you clear, accurate information.

We have tried to make this book easy to understand and to use. Some of the scientific terms may be new to you. These are briefly explained in the glossary (page 98). You may want to read the book all the way through. You can also just dip into it to find out about particular aspects of sickle cell disease. The book is an introduction and a start of your learning about the condition. It is important to get more detailed information from the people caring for your child as they will be familiar with the specific ways in which your child experiences the disease.

Appendix 1 on page 112 is a summary of the government's recommended national guideline for the care and management of children with sickle cell disease.

Sickle cell disease affects both boys and girls. Apart from a medical condition called priapism, which only affects boys/ men, all the things discussed in this book relate to both sexes. But for fluency the term 'he' is used in the first half of the book and 'she' in the second.

Please remember that not all the things mentioned in this book will affect your child.

Sickle cell disease is a term covering a number of different but similar conditions that affect haemoglobin. Haemoglobin gives blood its red colour and is responsible for carrying oxygen from the lungs to all parts of the body.



What is Sickle Cell Disease?

What is sickle cell disease? 1	2
Types of sickle cell disease	4
Sickle cell carrier and carriers of other unusual haemoglobins	6
The effects of sickle cell disease1	7
What can I do to keep my child well?	20
Common ailments – effect on children with sickle cell disease	24
mmunisations and medications	26
Managing your child when away from home2	28
Visiting the hospital outpatient clinic	34
Managing your child when away from home2	28

What is sickle cell disease?

Sickle cell disease

- is NOT a form of leukaemia or cancer
- is NOT HIV or AIDS
- is NOT iron deficiency
- is NOT infectious or catching

Sickle cell disease is a term covering a number of different but similar conditions that affect haemoglobin. Haemoglobin gives blood its red colour and is responsible for carrying oxygen from the lungs to all parts of the body. The types of sickle cell disease commonly seen in the United Kingdom are sickle cell anaemia (HbSS), sickle haemoglobin C disease (HbSC) and various forms of sickle beta thalassaemia, such as, sickle beta plus thalassaemia (HbS/ β^{Thal}) and sickle beta zero thalassaemia (HbS/ β^{oThal}). These are described further on page 14.

Sickled red blood cells are not as flexible as normal red blood cells and cannot always pass through very small blood vessels. These conditions are called 'sickle' cell because the red blood cells, which are normally round and very flexible, become shaped like a crescent moon or farmer's sickle. Red blood cells in sickle cell disease do not last as long in the body as normal red blood cells and this leads to anaemia.

Sickled red blood cells are also not as flexible as normal red blood cells and cannot always pass through the very small blood vessels. If the sickled cells get trapped in the blood vessels, this reduces the blood supply to that part of the body and causes pain and sometimes damage. This is sometimes called a 'painful crisis'; it often comes on suddenly, and may last several hours or days. Usually it does not cause any permanent damage.

What causes the cells to sickle?

A normal red blood cell is round, soft, spongy and very flexible. It carries oxygen very well and is able to travel through the body without getting stuck in the blood vessels.

The sickle red blood cell on the other hand is hard, brittle, breaks easily and is not able to keep its round shape. Red blood cells change to a sickle shape when oxygen levels in the body are low. They usually return to their original round shape when they get more oxygen, often when they have passed through the lungs, but after a while they are not able to change back to their original shape and lose their ability to carry oxygen. Getting very cold or dehydrated tends to make red cells lose oxygen and can increase sickling. The things that can cause sickling of red cells and obstruction to blood flow include:

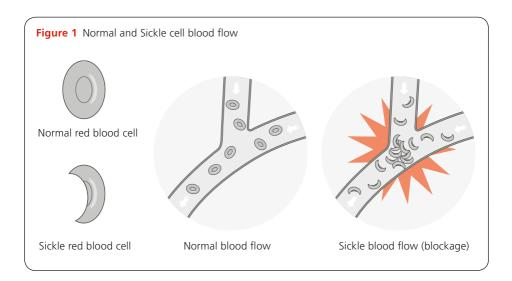
- Dehydration (lack of water in the body)
- Infection
- Sudden changes in body temperature, particularly skin cooling
- Excessive physical exertion
- Stress

See page 23 for more information about how to avoid some of the causes listed above.

How did my child get sickle cell disease?

Sickle cell disease is an inherited condition. This means that your child inherited an unusual haemoglobin gene from both you and your partner. (See illustration of inheritance on pages 72–77).

The normal and most common haemoglobin type is haemoglobin A. There are over 1000 different types of unusual haemoglobin but the ones that are commonly seen in the United Kingdom are haemoglobin S (sickle haemoglobin), haemoglobin C, haemoglobin D and beta thalassaemia. All babies are also born with baby or fetal haemoglobin called haemoglobin F, regardless of which adult haemoglobin gene they have inherited from their parents. Haemoglobin F accounts for 90% of the newborn baby's haemoglobin at birth but this amount



decreases gradually over the first few years of life to reach adult levels of about 1%. Some children with sickle cell disease carry on producing small amounts of haemoglobin F, which may be beneficial.

An inherited condition like sickle cell disease remains with a person all their life.

Sickle cell disease varies in severity from one person to the next for reasons that are not clear. It is known that inheriting alpha thalassaemia trait (also known as being an alpha thalassaemia carrier) or having the ability to make more haemoglobin F than usual tend to make sickle cell disease less severe.

There are many things that you can do to keep your child healthy and it is important to recognise early signs of illness which can then be treated promptly.

Types of sickle cell disease

All babies are now tested for sickle cell disease in their first week of life using a spot of blood taken from a heel-prick. It usually takes a few weeks to get the result, and if the baby seems to have sickle cell disease, a repeat test is necessary to confirm this and find out exactly which type of sickle cell disease he has inherited.

Sickle cell anaemia (HbSS)

This is the commonest form of sickle cell disease and occurs if your child has inherited a sickle haemoglobin S gene from both parents. Sickle cell anaemia is very variable and it is not possible to predict what sort of problems might occur. The aim is that all children with sickle cell anaemia will live happy and normal lives, although medical problems will occur sometimes. On average, people have about one significant health problem per year related to this form of sickle cell disease.

Sickle haemoglobin C disease (HbSC)

This occurs if your child has inherited a sickle haemoglobin S gene from one parent and a haemoglobin C gene from the other. In general, sickle haemoglobin C disease is milder than sickle cell anaemia but the same health problems can occur.

Sickle beta thalassaemia disease (HbS/β thalassaemia)

This occurs if your child has inherited a sickle haemoglobin S gene from one parent and a beta thalassaemia gene from the other parent. There are many different types of beta thalassaemia mutation. A mild beta thalassaemia mutation in combination with sickle haemoglobin results in sickle beta plus thalassaemia, commonly written HbSβ^{+Thal}; this combination usually causes less severe disease. A severe form of the beta thalassaemia mutation in combination with sickle haemoglobin results in sickle beta zero thalassaemia, commonly written HbSB^{oThal}, which is often more severe. For more information about beta thalassaemia disease specifically contact the UK Thalassaemia Society (details on

page 108) or one of the specialist centres listed on page 102.

Sickle haemoglobin with hereditary persistence of fetal haemoglobin (S/HPFH)

This occurs if your child has inherited a sickle haemoglobin S gene from one parent and a persisting fetal (baby) haemoglobin gene from the other parent. Your child will continue to make significant amounts of fetal haemoglobin (approximately 30%) and is unlikely to have any health problems.

Sickle haemoglobin D disease (HbSD)

This is a rare form of sickle cell disease and occurs if your child has inherited sickle haemoglobin S from one parent and haemoglobin D from the other parent. This form can be as serious as sickle cell anaemia but could be milder.

Sickle haemoglobin E disease (HbSE)

Haemoglobin E is very common in Southeast Asian countries, like Thailand and Vietnam, and also in parts of India and Bangladesh; it is a form of thalassaemia. Sickle haemoglobin E occurs when a person inherits sickle (HbS) from one parent and haemoglobin E from the other. It causes a mild form of sickle cell disease, which can cause problems such as acute pain, but this form of sickle cell disease does not usually cause major health problems. It is however recommended that children with haemoglobin SE should take regular penicillin.

Sickle haemoglobin O-Arab disease (HbSO^{Arab})

This is a rare form of sickle cell disease, occurring when haemoglobin S is inherited from one parent and haemoglobin O-Arab from the other. Haemoglobin O-Arab occurs in the Middle East, but is also found in populations across the world. This combination usually causes a disease like sickle cell anaemia (HbSS), and is similarly variable, with some people getting lots of problems and others very few. Regular penicillin and transcranial Doppler scans are important.

Other unusual haemoglobins

There are several other combinations of unusual haemoglobin which can result in sickle cell disease but these are rare. In this book we write about sickle cell disease as if it is one condition although we recognise that the different types are not all the same in the way that individuals experience the illness. Some are milder than others and children with the same sort of sickle cell disease may have different experiences and medical problems. Where there are obvious differences or where there are specific health problems, this will be made clear.

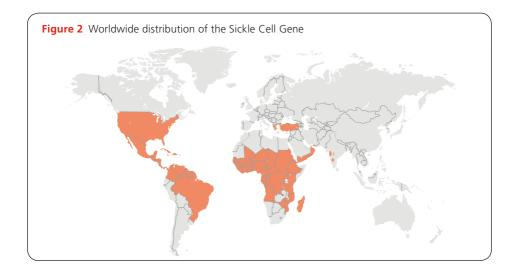
Sickle haemoglobin carrier and those carrying other unusual haemoglobins

Being a 'carrier' of sickle haemoglobin is sometimes known as having sickle cell trait, and does not usually cause any significant illness. It is not a form of sickle cell disease and will never change into sickle cell disease. If a person is born a carrier they are healthy and will always be a carrier.

Being a carrier of sickle haemoglobin means that the person has inherited one normal haemoglobin A gene from one parent and one sickle haemoglobin S gene from the other parent; this is sometimes written as HbAS. In extreme circumstances where there is a lack of oxygen, such as deep sea diving or on top of a high mountain, being a carrier of the sickle cell gene may cause some health problems, such as pain in the spleen. Therefore it is not recommended that carriers do extremely hard physical exercise when oxygen levels are very low.

Other common haemoglobin carrier states seen in the UK include haemoglobin C carrier, where a person has inherited normal haemoglobin A from one parent and haemoglobin C from the other parent (HbAC). Beta thalassaemia carrier is when a person has inherited normal haemoglobin A from one parent and beta thalassaemia from the other parent (HbABThal).

The importance of knowing if you carry sickle cell or any other unusual haemoglobin is that it can be passed on to your children. How this inheritance works is explained further on pages 72–77.



Why did sickle cell first occur and who does it affect?

It is thought that the sickle cell haemoglobin first occurred thousands of years ago, probably in Africa. Being a carrier for sickle haemoglobin seems to offer some protection against malaria, which is often fatal in young children in rural areas. Over the years, sickle cell trait has become commoner in areas where malaria occurs and more children are therefore born with sickle cell disease. This is why we find haemoglobin S in people whose ancestors come from Africa, Asia, the Middle and Far East and the Mediterranean. Sickle cell trait is found in approximately:

- 1 in 4 West Africans
- 1 in 10 African–Caribbean
- 1 in 20–50 Asians
- 1 in 100 Northern Greeks

For information about malaria and the need for protection see page 31. All the other unusual haemoglobin types that have been described here probably also offer some protection against malaria.

The effects of sickle cell disease

How does sickle cell affect children?

During the first 3–6 months of life, your child may not show signs of having sickle cell disease, because at birth there is a high (about 90%) level of baby haemoglobin F, sometimes written HbF, and a very low level of sickle haemoglobin S (HbS) (about 5–10%). Over the first year of life the haemoglobin F level reduces as the child starts making more haemoglobin S, and the rate at which haemoglobin F drops can be linked to when symptoms start. Some children continue to make haemoglobin F even into adulthood and this may be beneficial. The longer your child goes on making haemoglobin F the better, because it means he will be making less haemoglobin S and is less likely to have serious sickle cell complications. However, your child will still be at risk of serious infection and will need to be on penicillin from 3 months of age (see pages 27 and 112). One of the first signs of sickle cell complications, which may occur after the age of about 6 months, is swelling of one or more fingers or other parts of the hand, or one or more toes or other parts of the feet. This is sometimes called dactylitis. Although this may be distressing at the time it does not mean the child will necessarily have more problems in the future.

Anaemia

When a child is making a lot more haemoglobin S, their red blood cells will not live in the circulation as long as cells that contain the usual haemoglobin A. The body tries to keep up by making more red blood cells but it usually cannot keep up completely and your child becomes anaemic. Your child may look pale and the palm of his hand and his lips will be paler than your own. This sort of anaemia is known as a haemolytic anaemia and Children with sickle cell disease may be smaller than those who do not have the condition but they generally grow at a steady rate.

is not the same as the sort of anaemia caused by lack of iron, for this reason, iron tonics or medicines should not be given unless prescribed by your child's doctor (see page 22).

Folic acid tablets or medicine may be prescribed by your doctors because the body uses folic acid when making new red blood cells. However, in the United Kingdom most children get enough folic acid from their normal diet and extra folic acid is not necessary. There is no evidence to suggest that giving folic acid will improve your child's health, but it does no harm.

There are some rare additional complications of sickle cell disease which can lead to a worsening of the anaemia, such as acute splenic sequestration (see page 45).

Jaundice

When the red blood cells come to the end of their useful life, they are broken down in the body; one of the substances produced during this process is a yellow pigment called bilirubin. The liver clears the bilirubin from the body, but if there is a lot of bilirubin the liver may not be able to clear it all away and the yellow pigment may appear in the eyes, a condition known as jaundice. Some children may always have slightly yellowish eyes, even when they are well. Others may only become jaundiced when they are unwell, for example with coughs and colds or if they are experiencing pain. It can be a useful sign that your child is not as well as usual. There is no specific treatment for this sort of jaundice and the common practice of giving your child lots to drink will not make much difference. Marked jaundice may be associated with gallstones, and in such cases your child needs to see a doctor (see page 46).

Physical growth and development

It is usual for children with sickle cell disease to be thinner and slightly shorter than children who do not have the condition but they generally grow at a steady rate. They tend to go through puberty later than average but they go on growing for a little bit longer to eventually reach their normal adult height.

Enlarged spleen

The spleen is an organ that lies on the left side of the stomach under the rib cage. The spleen helps to clear infection from the body and also clears up old or damaged blood cells. One of the first things that your doctor may notice is that your child's spleen is big and can be felt iust below the rib cage. The spleen may continue to be enlarged for some time but then reduces in size and may stop working altogether. This is because it becomes jammed with the sickled red blood cells that it is trying to clear from the body. If the spleen gets jammed with sickle cells it cannot clear the body of infection. This is why we recommend that your child takes penicillin twice daily. (See page 27 for further information on penicillin.) See page 45 for acute splenic sequestration, which

is when your child's spleen can suddenly get very big and lead to worsening of their anaemia. You may be shown how to feel your child's spleen when he is well, so that you can tell if it is getting bigger and could need medical attention.

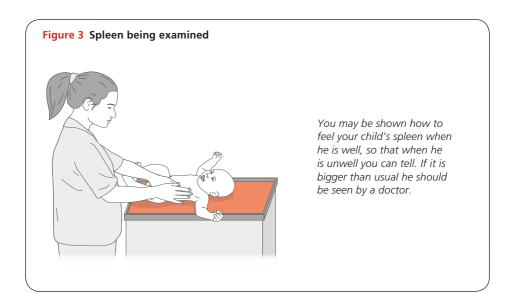
Painful episode

Pain is a very common symptom. The classic sickle cell episode or 'painful crisis' occurs when the very small blood vessels become blocked by 'sickled' red blood cells. This episode usually lasts several days and your child will need to be given regular painkillers and plenty of fluids and occasionally may need admission to hospital. Dactylitis may be the first painful episode that you see and usually occurs between the ages of 6 and 18 months when a finger or other parts of the hand,

or a toe or other parts of the feet become swollen and painful. After this age, pain may occur in the arms, legs or back. Children may get less severe episodes of pain lasting only an hour or two. For further information about pain and how to manage sickle cell pain at home see page 42. It is worthwhile remembering that not all pain is due to sickle cell disease.

Bedwetting (nocturnal enuresis)

Bedwetting is normal in all children up until the age of about 7 years. It may take longer for a child with sickle cell disease to become dry at night. Because of tiredness from the anaemia the child may sleep very deeply at night and not wake up in time to go to the toilet. In addition, in sickle cell disease the kidneys are not able to produce concentrated urine, the bladder



gets very full and the child has to get up at night several times to go to the toilet. Wetting the bed is outside your child's control and he should never be punished. Most children achieve dryness eventually and there are certain techniques that can help. We suggest you talk to your specialist nurse or doctor.

Will my child have all these signs and symptoms?

Not necessarily.

Children, especially those who have sickle cell anaemia (HbSS) or those with sickle beta zero thalassaemia (HbS β^{oThal}) are usually anaemic and may get jaundiced when they are unwell. Some children are mildly jaundiced all the time. Not all children with sickle cell disease have an enlarged spleen or get dactylitis (hand foot syndrome). Some children rarely experience pain although this is the commonest symptom of sickle cell disease.

Children who have sickle haemoglobin C disease (HbSC) or sickle beta plus thalassaemia (HbS β ^{+Thal}) tend to be only very slightly anaemic and usually do not get jaundiced unless they have a sickle cell complication. An enlarged spleen in these forms of sickle cell disease is more common and does not usually cause any serious problems.

For information on medical complications of sickle cell disease see page 44.

What can I do to keep my child well?

In the first few months of life, your child will grow and develop like any other baby and should not be affected by sickle cell disease. This is because he will still be producing a lot of baby haemoglobin F and not so much haemoglobin S. However, one of the main risks is serious infection due to 'pneumococcus', as even in the first few months the spleen may not be able to clear the body of this infection. The national standard for medical care of children with sickle cell disease is that your baby should take twice-daily penicillin (an antibiotic) from the age of 3 months so as to prevent this infection. This will be recommended strongly by your doctor. A copy of the standard is available on the national screening website sct.screening.nhs.uk/ standardsandguidelines.

After about 6 months it is possible that sickle cell problems may occur. There are basic precautions that you can take to help keep your child well and these are outlined below. Please remember that it is not always possible to prevent a sickle cell pain episode. For how to manage sickle cell pain and other complications see page 42.

Diet and nutrition

All growing children need protein, carbohydrates, fat, vitamins and minerals. These they will get from a diet containing fish, meat, fresh fruit and vegetables. It is recommended that we should all eat five portions of fruit and vegetables every day. Children with sickle cell disease do not need special food. They should eat the same foods as the rest of the family. If your family is vegetarian, it would be best to talk to your health visitor to check that your child is getting enough protein and fat in his diet.

Sometimes children with sickle cell disease eat things which are not nutritious, such as chalk, paper, coal and furniture foam. This is known as pica and the cause is not known. It is usually not harmful but it is worth mentioning it to your child's doctor if this occurs.

Children with sickle cell disease are more at risk from certain infections, which include food poisoning caused by salmonella infection. Chicken and eggs can be infected with salmonella. It is important to cook these and other foods thoroughly. Salmonella can lead to a bone infection called osteomyelitis (see page 46). It is important to thoroughly defrost frozen food before cooking and to make sure chilled foods from the supermarket are cooked according to the maker's instructions. Extra care needs to be taken if re-heating previously cooked food. Make sure the food is heated right through, especially if you are using a microwave oven.

Parents often worry that their child with sickle cell disease is not eating enough and is not putting on weight. This is very rarely the case. Children with sickle cell disease tend to be thin but they usually grow at a steady rate. Your child will be routinely weighed and measured at the outpatient clinic. Should there be a problem with growth, this will be identified early. Your child needs to be encouraged to develop feeding skills at the appropriate age and eat food at regular mealtimes with the rest of the family. Parents may worry their child with sickle cell disease is not eating enough and not putting on weight.



Children with sickle cell disease tend to be thinner than others because most of their food goes towards making new red blood cells but they usually grow at a steady rate.

If fasting is part of your family's religious practice, you need to consider the special needs of your child with sickle cell disease. Although he should not be brought up any differently from his brothers and sisters, fasting for long periods of time may cause health problems. Keeping your cultural and religious practice is part of staying healthy. Before your child reaches the age when they are expected to start fasting, it may be helpful to organise a meeting with your religious leader and nurse specialist or doctor so that you can discuss together your child's specific health and religious needs.



What about giving extra vitamins or iron supplements?

On the whole extra vitamins are not needed as your child will get sufficient from his normal diet. The one vitamin that children do not get enough of from their diet is vitamin D. We make this vitamin from sunlight so it is important that your child gets enough sun on his skin. One of the symptoms of vitamin D deficiency is bony pain and this could get confused with sickle cell pain. All babies are advised to take Abidec (multivitamins). It is important that your child continues to take this after the first 2 years of life.

Your child does not need other vitamins unless your family eats a special diet. If your child becomes more anaemic than usual, folic acid supplements may be prescribed by your doctor. This helps the body to make more red blood cells. Some clinics prescribe folic acid, 1–5 mg once a day, routinely, but a normal balanced diet will contain sufficient folic acid and daily supplements are generally not required in the UK.

Tonics containing iron or iron tablets should not be given. Your child is anaemic because the red blood cells are more fragile and do not live as long as the usual red blood cells. He does not have the sort of anaemia caused by insufficient iron in the diet. If he does need iron the doctor will tell you and will prescribe the right amount for your child's specific needs. If you are giving your child any herbal (e.g. agbo) or complementary medicines do remember to tell your child's hospital doctor at the outpatient clinic because it may be important for them to consider this when prescribing other treatments for your child.

Avoiding things which may trigger an illness

Infection

Infection is an important trigger of sickle illness, but it may be difficult to avoid some of the common viral infections such as coughs and colds. Children with sickle cell disease are more prone to certain bacterial infections because their spleen does not work properly. Pneumococcal infection can be avoided by taking penicillin twice daily and having regular pneumococcal immunisations (see page 26). Salmonella infection can be avoided by re-heating food thoroughly and ensuring that eggs and chicken are properly cooked. All children should take advantage of the routine immunisation programme which will protect them from whooping cough, meningitis, haemophilus influenza, mumps, measles and German measles as well as the less common ones: polio, diphtheria and tetanus. It is also advisable for your child to be immunised against influenza (flu) every year. If he is travelling, it is important to consider whether he needs any special medications, for example, anti-malarial drugs (see page 31).

Adequate fluids

It is important that your child drinks enough to maintain a steady fluid balance. In sickle cell disease the kidneys are not able to concentrate urine and so he will pass large quantities of dilute urine. When your child is well, he will probably drink enough to make up for this loss in the urine but if he becomes unwell, for example with a fever or with diarrhoea and vomiting, he needs to drink more to avoid dehydration (see page 42 for how to manage fever). Insufficient water in the body (dehydration) can trigger a sickle cell pain episode. Plain water or diluted juice should be encouraged and fizzy drinks avoided because these may cause stomach pain in some children. It is not necessary to force your child to drink more than he wants when he is well and there is no evidence that it makes the yellowness in his eyes (jaundice) any better.

Extremes of cold and heat (temperature)

Excessive chilling of the skin may trigger a painful episode, for example swimming in very cold water or getting wet from a rainstorm. When in the house your child should not be overdressed and the heating should not be too high as there is then the risk that your child may get too hot and sweaty and then become chilled. You can make sure he has sufficient outer layers when he goes outside if it is cold or windy. Chilling guite commonly occurs after swimming, and your child should dry off and get dressed as guickly as possible. If the swimming pool water is cold, he should be advised not to swim. It is important to discuss this with your child's school teachers so that they are aware of the importance of this advice and the reason behind it

Stress and anxiety

Stress and anxiety can affect the body. A certain amount of anxiety can be helpful because it motivates us to perform, but too much can trigger a sickle cell pain episode and this should be avoided. If your child is feeling stressed by school or if his illness or something else is worrying him, it may be worth discussing this with your specialist nurse, doctor, social worker or psychologist.

Children should be encouraged to find their own level of tolerance and to take part in normal activities with other children.

Physical exertion

Physical activity can reduce stress so on the whole it should be encouraged. Children with sickle cell disease may find competitive sports difficult because of their anaemia, which may lead to fatigue. Children should be encouraged to find their own level of tolerance and to take part in normal activities with other children.

Common ailments – effect on children with sickle cell disease

Most of the health problems affecting your child with sickle cell disease will probably be common things which can affect any child, including those who do not have sickle cell disease. These problems will usually get better quickly without any complications, but occasionally sickle cell disease will make things a bit more complicated. These common illnesses include:

Coughs and colds (upper respiratory tract infections)

All children get lots of coughs and colds, particularly in winter and when they first go to nursery or school. In general these should not cause complications related to sickle cell disease, and your child should recover in a week or so. It is important your child is kept warm and that he is given plenty to drink. Paracetamol and ibuprofen are helpful if vour child has a fever or feels unwell. He should continue to take his penicillin as usual, but extra antibiotics are not usually needed because most coughs and colds are caused by a viral infection and antibiotics do not help. Occasionally, a cough or cold might lead on to acute pain from sickle cell disease, and paracetamol and ibuprofen should also help with pain. If the pain becomes very severe, admission to hospital might he needed

Influenza (flu)

Influenza is a severe viral infection which is commonest in winter and sometimes occurs in big outbreaks across the world, called pandemics. Symptoms include high fevers, muscle aches and pains, shaking ('rigors'), coughing and sickness. It is sometimes hard to know whether symptoms are due to flu or a different viral infection, but initially children should stay at home, drink plenty of fluid and continue their penicillin. In up to half of cases of actual influenza, significant sickle complications may develop, including acute chest complications, severe pain and anaemia. If your child seems very unwell, then they may need admitting to hospital and treating with anti-viral medicines (such as Tamiflu), strong antibiotics and sometimes blood transfusions. Vaccination against influenza is recommended each year (see page 27), and you should normally be contacted by your GP about this in autumn; if your child does not get invited for the vaccination contact your GP surgery.

Diarrhoea and vomiting

Children often get gastroenteritis, which is usually due to viral infections such as norovirus and rotavirus. This usually improves in a few days and antibiotics do not help, but your child should continue the recommended daily penicillin. It is important for your child to drink plenty of fluid and oral rehydration fluids may be helpful (Dioralyte, Electrolade, World Health Organisation (WHO) Oral Rehydration Salts). If the vomiting is very severe and your child is unable to keep fluids down, admission to hospital will be needed for intravenous fluids (a drip) to prevent dehydration.

Urine infection

Urine infections are more common in children with sickle cell disease, particularly

in girls. Symptoms include burning and stinging on passing urine and needing to go frequently. It is important to see your doctor, who can test the urine and give antibiotics to treat the infection. If your child gets several urine infections, further tests may be useful to look at the kidneys and bladder.

Headaches

Headaches are common in children and are often caused by tiredness, stress, dehydration or viral infections. Sickle cell disease can also cause headaches due to sickling in the skull, although this is uncommon. Very rarely, sickle cell disease can damage the blood vessels in the head and cause severe headaches. Most normal headaches should be managed at home with paracetamol, plenty of fluids and rest. If headaches occur once a week or more, you should discuss this with your GP or sickle cell doctor. If your child has a very sudden or severe headache or has any difficulty speaking or moving, you should seek urgent medical advice, probably from your nearest hospital Accident & Emergency department.

Rashes

Rashes are not usually due to sickle cell disease. Common causes of rashes include viral infections and allergies. In general you should see your GP if you are concerned.

Asthma

Asthma is very common among all children and it is not caused by sickle cell disease.

It is important to treat asthma in the usual way, with inhalers and sometimes with oral medicines. Sometimes asthma attacks cause acute problems in sickle cell disease and asthma may increase the risk of sickle complications, so it is important to see your GP or practice nurse for advice about the best possible treatment for your child's asthma.

Immunisations and preventative medications

Penicillin

Making sure that you give your child penicillin twice a day is one of the most important things that you can do for your child. Children with sickle cell disease are 600 times more likely to get pneumococcal infection than other children. This is because the spleen does not work properly and in a young child the spleen is an important part of the body's defence against infection.

Making sure your children has penicillin twice a dayis one of the most important things you can do for your child.

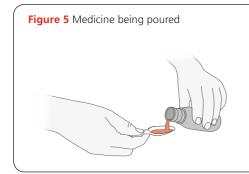
Pneumococcal infection may cause pneumonia or meningitis. The symptoms can develop rapidly, making your child very ill very quickly, even before you have time to get medical help, and can be fatal. The pneumococcus can be stopped from taking a hold by giving your child penicillin syrup or tablets twice daily. If your child is allergic to penicillin then another antibiotic, erythromycin, may be prescribed instead.

For the penicillin to be effective it must be taken twice every day at around the same time. Make sure your supplies do not run too low. If your child is unwell and has been put on another antibiotic by your GP, check whether you can stop the penicillin and remember to start it again once the other antibiotic is finished. Penicillin should be continued if your child is admitted to hospital unless other antibiotics have been prescribed, as mentioned above. Taking regular penicillin does not weaken the body in any way. Resistance of the pneumococcus to penicillin is not a problem in the UK, although it has been reported in other countries. Penicillin taken regularly has been shown to protect against pneumococcal infection.

The dose of penicillin is as follows:

- 62.5 mg twice a day until 1 year of age;
- 125 mg twice a day from 1 until 5 years of age;
- 250 mg twice a day from 5 years onwards.

It is strongly recommended that penicillin is given throughout childhood and carried on into adulthood. It is probably better to give penicillin in tablets rather than syrup. This is because tablets can be kept at home for a longer time and because



Follow the instructions for giving any medication, you can ask your doctor, nurse or pharmacist for advice.

most syrup medications contain sugar, which is harmful to teeth. If syrup is taken, it is worth giving your child a drink of water after the medication to rinse his mouth. Whilst your child is still young you can give tablets by crushing them with a spoon and mixing the powder with a little unsweetened fruit juice to make it pleasant.

Routine childhood immunisations

Your child should get the same immunisations as other children. These immunisations include: diphtheria. whooping cough, tetanus (DPT), polio, haemophilus influenza (Hib), PCV (conjugate pneumococcal vaccine), meningitis C and measles, mumps and rubella (MMR). These are fully explained in the parent-held record (or baby book). If you are not sure about the timing, check the book and ask your health visitor. There is no reason why a child with sickle cell should not have any of the routine childhood immunisations. In fact it is perhaps even more important that your child should be fully protected because children with sickle cell disease are more

prone to infections and infections can trigger sickle cell complications.

Other immunisations

Pneumovax

This gives protection against more of the pneumococcal types that cause infection than the PCV vaccine. The vaccine is given at around two years of age and then every 5 years thereafter; it is given routinely to all children with sickle cell disease and your GP or clinic doctor will prescribe and give it.

PCV and Pneumovax give protection against pneumococcal infection but it is important that your child continues to take penicillin as well.

ACWY

This gives protection against meningococcus types A and C, which cause meningitis. Even if your child has had the Men C vaccine, which protects against meningococcus type C, if you are travelling to some parts of the world, e.g. Africa, he should also have ACWY as it will protect against meningitis type A. Your child should have the same immunisations as other children. It is also advisable to ask your GP to give your child the 'flu vaccine each autumn.

Hepatitis B

Your child will probably have a blood test in the outpatient department to check whether he has been in contact with hepatitis. Hepatitis B is occasionally passed from mother to baby in the womb. If this is the case the baby will be offered a course of three immunisations to clear the infection. If your baby has not had previous contact with hepatitis B, many hospitals will recommend that your baby has a course of immunisations starting from the age of one year to protect him from hepatitis B, this is in case he should require a blood transfusion in future. Very occasionally hepatitis B can be passed on through a blood transfusion but the blood transfusion services in the UK are extremely careful to screen all blood donors for hepatitis B (see page 52). If your child should need regular blood transfusions for any reason and has not already received a course of immunisation, his doctor may advise that a course should be given.

Influenza (flu)

it is advisable to ask your GP for a flu vaccination for your child every year as this infection may lead to respiratory problems that can be serious. The flu vaccine is usually given annually from the first autumn after your child is 6 months old.

Managing your child when away from home

Carers, child minders and nurseries

If your child is being cared for by others, for example, family members, child minder, baby sitter, or nursery/school, it is important that they know your child has sickle cell disease, in case he becomes ill whilst in their care. It may be useful to give them written instructions on how to manage your child during a sickle cell pain episode or other illness and remember to tell them where you can be contacted in an emergency.

You can obtain leaflets and booklets and copies of this book from one of the specialist centres or voluntary organisations listed on pages 102–108 of this book or from the NHS Sickle Cell and Thalassaemia Screening Programme. These will help your child minder or carer get an understanding of sickle cell disease and the specific needs of your child when you are not there. It may be useful to ask your nurse specialist or health visitor to help you explain and advise the child minder or carer on how to prevent illness and what actions to take in an emergency.

Your child in school

Whilst he is in school, as long as your child is well, there should be no restrictions on any school activity. Provided the school knows that your child has sickle cell disease, teachers will be able to take sensible precautions to make sure he is not exposed to things which may trigger a sickle cell pain episode. The following are examples of some things they could do.

• Make sure he is kept warm and away from draughty windows.

- Allow him to take part in physical activities but recognise that he may get tired more quickly than other children.
 Every child is different and the amount of exercise that he is able to cope with will need to be judged in school.
- Prevent chilling after physical exercise and do not allow him to swim if the water or pool environment is cold. As soon as he has finished swimming it is important for him to have a warm shower, get dry and dressed immediately to prevent chilling of the body. Particular attention should be paid to wet hair because a lot of heat is lost through the scalp.



Picture drawn by Tiarrah Bird, aged 8 years

- Make sure he is able to drink enough in school, especially during the summer months.
- Be sympathetic when he requests to go to the toilet. In sickle cell disease the kidneys do not concentrate the urine very well, which means that your child may need to go to the toilet more often than most children.

When he starts school, it is worth making a specific appointment to meet with his school nurse. Discuss your child's sickle cell disease, how it affects him, what precautions need to be taken in the school environment to keep him well, how he behaves when he is in pain, what teachers need to look out for and the actions to take when he is unwell. Some children try to cope with the pain or hide the fact that they are feeling unwell, especially when they are among their peers in school. The school nurse, in cooperation with your specialist nurse or health visitor, will be able to help you inform and advise his teachers and other school members. whilst making sure that your child is not stigmatised or singled out from his classmates. If your child experiences bullving or teasing because of his sickle cell disease, this should be discussed with the school and it may be helpful to seek the advice of your school nurse, health visitor or specialist nurse.

Educational progress

Sickle cell disease may affect your child's educational progress. This may be because he is frequently unwell and has to miss school. Children may suffer from stroke and this may affect their learning ability and their behaviour. Routine transcranial Doppler (TCD) scans (see page 58) will help show if your child is at risk of stroke but it is also important to alert the doctors if your child, having been progressing normally, starts to find school work hard. This may be because he has suffered a 'silent' stroke which can be diagnosed on an MRI scan (see page 58). A clinical psychologist will be able to assess your child and find in what areas he may need extra help with his school work.

Some hospitals have schoolrooms and can provide lessons for school children whilst they are in hospital. If this is not available, your child's teacher should be able to provide some class work for him to do provided he is well enough.

All schools are able to provide some extra teaching, but if he is experiencing considerable difficulties in keeping up with the other children in class, it may be necessary to get the local education authority to agree to extra teaching support. To do this a formal assessment is carried out and a 'statement of educational need' is produced. This is a legal contract between the parents and the education authority. It defines what extra teaching support is going to be provided in school.

If you have concerns about your child's progress in school it is best to talk to your child's class teacher. Every school has a special educational needs coordinator (SENCo), who can give you advice and information about how the school can help your child.

Travelling and going abroad

Going on holiday or travelling is not usually a problem for children with sickle cell disease. Certain precautions need to be considered, depending on whether the journey is within the UK or abroad. Air travel should not cause any complications and extra oxygen is not required as all modern aircraft are pressurised to maintain steady oxygen levels.

As soon as you know the date you are travelling, talk to your pharmacist, GP or clinic doctor tell them which country you are going to and seek their advice. They can tell you which vaccines, immunisations or special drugs your child needs to take before going away, how soon the drug should be started, how much he should take and for how long.

Malaria prevention and medication

When travelling to a malarial zone, children with sickle cell disease must be protected against the possibility of getting malaria. Malaria can be serious in all children but may be fatal in sickle cell disease owing to the spleen not working properly. Wearing socks and long sleeve garments in the evenings, when mosquitoes are known to be most active, can help prevent bites. Using insect repellent sprays and creams on exposed skin, especially when going out in the evening, is also useful.

Anti-malarial medications are recommended. Generally these are started at least 2–3 weeks before you are due to travel, so that your child will be protected against malaria on arrival at your destination. Dosage will vary depending on the type of medication and the age of your child. When to start taking the drug will depend on the date you are due to travel. Follow medication instructions carefully. It is recommended that the anti-malarial medication be continued for at least 2–4 weeks after returning from your journey.

Some forms of malaria are resistant to the usual malaria medications, such as chloroquine. Therefore it is important to tell the pharmacist exactly which country you are travelling to so that the right medication can be recommended.

When travelling to malaria zones children with sickle cell disease must be protected against the possibility of getting malaria.

Before giving anti-malaria medications, it is important to know if your child has a deficiency of an enzyme called G6PD (see page 57). This will normally have been checked in the sickle cell clinic. Ask your doctor or nurse specialist about the result of this test and for more information about G6PD.

People with sickle cell trait growing up and living in a malarial area develop some natural resistance to malaria, but if they live away from the malarial area for any length of time this natural resistance is quickly lost. All members of the family, including those with sickle cell trait, will need to take anti-malaria medications when visiting a malarial area.

Travel vaccinations

It may be necessary for your child to have anti-meningitis immunisations when going abroad (see page 26). In some countries, vaccination against hepatitis and yellow fever is also recommended. Talk to your GP, pharmacist or hospital doctor well in advance in order to leave enough time for your child to obtain the relevant immunisations and/or vaccines before you travel.

Other medications whilst abroad

Your child will need to continue his penicillin medication. Depending on the level of health care available in the country you are visiting, consider whether you need to take a supply of the pain medication he normally uses, for example, paracetamol and ibuprofen. It is worth discussing this with your GP or hospital doctor.

Travel insurance

Remember, other countries do not have a free national health service. For peace of mind when taking your child abroad, it is worth having travel insurance, even if you are going 'back home'. If you have lived in the UK for a long time, things may have changed from when you were last there. Check that you book your travel and insurance with a reputable company. When you book, inform the airline that your child has sickle cell disease.

Medical reports and documents to take with you

Obtain a letter from your hospital doctor and take this with you just in case



Picture drawn by Gracedo Lelo, aged 11 years

your child becomes unwell whilst you are abroad. The letter should include information on:

- The type of sickle cell disease your child has.
- His usual blood levels (as recently recorded).
- Any operations or complications he has had.
- Medication that he takes regularly.
- Any special treatment that your child is having, for example, regular blood transfusions.
- The type of analgesic (painkiller) which helps him best.

If travelling with strong painkillers (especially opiates such as morphine) and syringes and needles remember to ask your doctor to write about this in your letter. You would not want to be accused of carrying drugs illegally. It is also advisable to carry your medications in your hand luggage in case your checked-in baggage is delayed or goes missing.

Care whilst travelling

If travelling on long flights, it will be necessary to give your child extra fluids and make sure he keeps warm because of the air conditioning. He should also move around regularly. Should he complain of pain, especially in the chest, please inform the air hostess/steward as it may be necessary to give him oxygen but he does not need this routinely. Aeroplanes can be quite cool, even whilst travelling in a hot country, so take some warm clothing with you. Depending on the country and time of year you travel, some hot countries can be quite cold in the evenings and remember some tropical countries have cool winter periods called Harmattan, so the warm clothing may be useful when you arrive at your destination.

Preventing an illness whilst abroad

Whilst on holiday your child will need to keep taking his routine daily medications. Depending on which country you are visiting, it is worth asking your haematologist to find out the name of a specialist doctor or sickle cell centre in the area to where you are travelling. If you are unsure about the cleanliness of the water supply in the country you are visiting, it may be worth taking water sterilisation tablets with you – these are available in most chemists. Otherwise use bottled water, provided you are sure the local bottled water is safe for drinking. Remember, because it is bottled water does not mean it is safe, especially in a country where there is limited monitoring of safety standards.

Boiling the water is a possible solution, even for bottled water if you are not sure about its purity. If you are using sterilisation tablets, you should read the instructions on the container very carefully and use exactly as instructed. If your child becomes unwell with diarrhoea and/or vomiting there is a simple recipe recommended by the World Health Organisation to prevent dehydration. Mix the following for your child to sip/drink:

- Four-finger scoopful of sugar (about 1oz, which is 30g)
 - plus a thumb and finger pinch of salt (about half a teaspoon)
 - plus a full cup of water (about 6–8ozs, which is 150–250ml)

Alternatively, you can buy sachets of an oral rehydration powder mix such as Dioralyte or Electrolade to take with you. This is available from your local chemist.

Checklist before you travel

For advice about travel planning, it is highly recommended that you talk to your health visitor, school nurse, specialist nurse or contact one of the voluntary organisations listed on pages 107 and 108.

- 1. Letter from the doctor or specialist nurse.
- 2. Any extra vaccinations required.
- Family doctor (GP) for anti-malarial medication and other routine medication, (e.g. penicillin, folic acid, painkillers etc.).
- 4. The name and address of the sickle cell centre or a reputable doctor in the area you are visiting.
- 5. Extra fluids for the journey.
- 6. Travel insurance if going abroad.
- 7. Thermometer (you may need to check if your child has a fever).

- 8. Water sterilisation tablets.
- 9. Insect repellent spray or cream.
- 10. Clothing suitable for varying seasonal temperatures.

Visiting the hospital outpatient clinic

Once the diagnosis of sickle cell disease has been made, your child will be referred to a general children's clinic or one that specialises in sickle cell disease within a hospital. This clinic may be known as the Paediatric Haematology or Sickle Cell Clinic and will be staffed by some or all of the following people:

- Consultant paediatrician (child health specialist doctor)
- Consultant haematologist (specialist doctor in blood disorders)
- Consultant paediatric haematologist (a specialist in both child health and blood disorders)
- Specialist sickle cell nurse or counsellor
- Specialist psychologist
- Specialist social worker/social support officer
- Specialist children's nurse
- Clinic receptionist
- Phlebotomist (person taking blood)

Visits to the outpatient clinic are useful, especially in the early years when there is a lot to learn about the condition. As your child gets older, frequent visits to the clinic may not be necessary. Discuss with your doctor how often your child needs to be seen.

For the school-age child, appointments can be offered during the school holidays so that your child does not miss too much schooling.

It is a good idea to keep in contact with the clinic even if your child is keeping well and let them know if you are unable to keep your appointment or if you move house. Always remember to arrange another appointment if you cancel or miss an appointment.

Why does my child need to go to clinic?

The purpose of the clinic is for the doctors and nurses to check your child's health and development, for you to get information about sickle cell, learn how it may affect your child and meet other parents and families of children with sickle cell disease.

Your child will usually be weighed, measured and have a physical examination. Whilst your child is young, it is a good idea to take your baby book to the sickle cell clinic. The doctor and nurse specialist will fill it in, so that you will have a record of all contacts and treatment in the hospital. If your child misses more than one appointment, it is important you contact your local sickle team urgently.

Getting information and support

The clinic also offers an opportunity for discussion about issues such as how to explain the condition to school teachers and what to do when travelling to another country. As your child gets older, he may find it helpful to talk with the doctors, nurses, psychologist and social worker about the illness and how he is coping.



Having blood tests and other investigations

As well as the medical check-up, there are a number of tests that will be carried out on your child but these may not be done every time he comes to the clinic.

Whilst he is well a blood test and a urine test once a year may be sufficient. (For an explanation about blood tests see page 56). In addition, from the age of 2 years, a special test to check the blood flow through the brain should be carried out every year. This is known as a transcranial Doppler (TCD) scan and is important to check if your child might be at risk of having a stroke (see page 58).

Contact between the hospital clinic and your child's GP.

The doctor at the clinic will keep your GP fully informed about your child's condition and the amount of penicillin that he needs to take. You should go to your GP if you need to renew your child's prescription. If your child is unwell, it is always best to see your GP in the first instance. If there are specific concerns that you wish to discuss with the hospital clinic team then it is usually possible to ask for an earlier appointment than your next routine visit. If your child is unwell and you cannot manage the illness at home (see page 48 for information about medical emergencies), you should either call your GP urgently or take your child directly to the hospital Accident & Emergency department.



Picture drawn by Chidera Eggerve, aged 17 years

As you learn more about sickle cell disease you will find that you become more knowledgeable on how to manage many aspects of the illness at home and when to seek medical help.



Management and treatment

Managing an illness at home	
Some medical problems	
Medical emergencies	
What to expect if your child is admitted to hospital	
Blood transfusion	
Developments in the management of sickle cell disease	
Medical tests and what they mean	

Managing an illness at home

Fever

A fever or raised temperature may be an early sign that your child is unwell. It is a good idea to keep a thermometer at home so that you can measure her temperature. Your child will probably look sweaty and feel hot to the touch if she has a raised temperature.

Your child has a fever if her temperature stays above:

38°C if taken in the mouth (if your child is above 8 years old).

37.5°C if taken in the armpit (if she is younger than 8 years old).

It is not a good idea to take the temperature in her rectum (bottom) because this can cause damage to the muscles in the rectum.

Thermometers

Glass thermometers are not recommended for use in children for safety reasons and most parents prefer using digital thermometers because they are fast and easy to read.

Digital thermometers can be used in the mouth (oral), ear (tympanic) or under the armpit (axillary), or on the forehead. The digital thermometer will show you the exact temperature in numbers.



It is a good idea to keep a thermometer at home so that you can check her temperature.

How to use a digital rod thermometer

Oral thermometer: Place under the tongue and wait until the digital thermometer beeps. Do not give your child anything hot or cold to eat for half an hour before taking an oral temperature. Food and drink can change the reading by warming or cooling the child's mouth.

Tympanic thermometer: Pull the top of your child's earlobe up and back; place the tip (covered with a probe cover) in the ear canal opening and press the button until it beeps. Be sure you are pointing the probe into the ear canal opening and not at the wall of the ear because if it is not used properly it can give an incorrect result.

Axillary thermometer: Place in the armpit with the tip in the deepest crease and wait until the digital thermometer beeps before reading.

After use, wash the tip with warm water and soap and put it back in its case.

How to use a forehead tape thermometer

Forehead tape thermometers are often preferred by parents for use with babies and young children and can be used from 3 months to 12 years). This form of thermometer is a tape, which you hold at both ends and press against your child's dry forehead for at least 15 seconds. It displays the child's temperature in a few seconds. A green colour signifies a normal temperature and red signifies that your child has a raised temperature. The tape is usually re-usable.

If the temperature is taken in the mouth, the thermometer should be kept in the mouth under the tongue for at least 3 minutes. This method can be used when your child is older than 8 years old, but make sure that her mouth is firmly closed when the thermometer is in place. If taking the temperature under the armpit, hold your child's arm firmly against the side of her body for at least 4–5 minutes.

What to do if your child has a raised temperature

- Give paracetamol or other prescribed pain medication (use as prescribed or follow the manufacturer's instructions)
- Give plenty of fluids to drink
- Remove most of her clothes

Don't chill your child too quickly. The room should be at normal temperature, approximately 21°C. Take her temperature about every half hour to check that it is going down. If her temperature does not come down and stays at 38°c or above when taken in the mouth or 37.5°C or above when taken in the armpit your child needs to see a doctor straightaway, which maybe either your GP or in the hospital.

If you need further advice contact your hospital doctor, specialist nurse or call the health advice line on telephone number 111.

Managing sickle cell pain at home

Most episodes of sickle cell pain can be managed at home. In young babies and toddlers it may be difficult to know whether they are in pain or not. It is likely that you will notice that your child is not behaving as normal. She may be fretful and miserable, persistently crying, or only crying when moved. As your child gets older, you will find that she gets better at being able to tell you where the pain is. Sometimes, as in dactylitis (hand foot syndrome), you may see swelling of the part which hurts or it may feel warm to your touch.

Giving painkillers (analgesics)

It is a good idea to keep a supply of paracetamol (Calpol, Disprol) medication at home. If your child is in pain, give the paracetamol regularly every 4–6 hours as recommend on the bottle or by your doctor or pharmacist, but do not exceed the amount recommended.

Your doctor may also prescribe ibuprofen (Junifen) which helps relieve inflammation. This can be given with the paracetamol. The doctor may prescribe other painkillers for your child to use at home and as your child gets older, she will know which one works best for her.

Aspirin should not be given to a child under the age of 16 years.

If your child is getting no relief from the painkillers, you should call your GP or take her to the Accident & Emergency department. As well as giving regular pain relief, it is a good idea to also try some of the other treatments described below.

Extra fluids

Children with sickle cell disease should always be encouraged to drink plenty of fluids even when they are well. Dehydration (not enough water in the body) is known to be one of the causes of sickle cell pain.

Warm baths

Let your child soak in a warm bath for a while. Check that it is not too hot and do not let it get cold because this can trigger another pain episode. When a person is in pain sometimes gentle exercise in the warm water feels good and relieves anxiety.

Using warm moist towels or heat pads

Moist towels – Soak a face towel in warm water and wring it out then use it to gently massage the painful area. This can be very soothing and will often relieve pain. Do not let the towel get cold as this will make the pain worse. Heat pads (bought from the chemist) can be put on the painful area. They are either electric or non-electric.

Electric pads – Electric pads will have a temperature dial which needs to be set at the required heat temperature, but always check the manufacturer's instructions.

Non-electric pads – These may need to be heated in a bowl of warm water. Again, check the manufacturer's instructions.

You can apply the warm towels or heat pads as often as you wish if they help. Hot water bottles should not be used as they can get too hot and burn the skin. Also, you should not use ice to cool painful areas, as this can cause severe damage.

Massage

Touch can be very comforting. Use warm baby oil or lotion and gently massage painful areas to relax tense muscles and increase blood flow.

Quiet play and distraction

Complete bed rest may not be needed. Sometimes cutting back on physical activity can be helpful. Find things your child can do quietly indoors for a while, e.g. read a book, play computer games, watch television or play other games. Anything that can help distract your child's attention from the pain will be helpful (see information on self-help manual on page 111).

When to seek medical and nursing help

If you have tried all the above remedies and your child still has a temperature or her pain is not relieved by the medications you have given her, it is best to seek medical help. Call your GP, who will be able to advise you about what to do next and may visit your child at home. During working hours, you can call your nurse specialist/counsellor for advice. There are some medical emergencies when your child will need prompt medical attention. These are explained under medical emergencies on page 48. In these situations you will need to get your child to the hospital straight away. Some hospitals have an arrangement so that you can take your child straight to the children's ward. If your hospital does not have this arrangement, take her to the Accident and Emergency department.

If you are unsure whether your child needs to go to hospital, always seek advice from your GP, specialist nurse or hospital doctor.

Some medical problems

Please remember that sickle cell disease is very variable and your child may never get any of the following problems or she may have some at different times in her life. Sometimes it is possible to manage a medical problem at home either on your own or with the help of your specialist nurse or GP. Sometimes it will be necessary for your child to go to hospital because she needs medical attention. If you are unsure whether your child needs to go to hospital, always seek advice from your GP, specialist nurse or hospital doctor.

Painful episodes

This is the most commonly seen medical problem in children with sickle cell and is caused by red blood cells becoming sickleshaped and then blocking small blood vessels. One of the first signs of sickle cell disease may be painful swelling of the fingers or other parts of the hand, or the toes or other parts of the foot. This is known as dactylitis (hand foot syndrome) and may occur from about 6 months of age. If your child has been crawling or walking and then suddenly seems reluctant to do this, it may be because of dactylitis. She will need to be given regular painkillers and plenty of fluids. However if the pain remains moderate or severe and it cannot be managed at home effectively or if she is not able to drink or is vomiting she will need admission to hospital (see page 42 for how to manage sickle cell pain at home). The swelling usually goes down after a few days. It is unusual for children to have dactylitis after about 18 months of age.

Blockage of blood vessels can occur in any part of the body – muscles and bones, stomach or chest – and will cause pain in that part.

Pain may be mild but sometimes it can be very severe and will be very frightening for your child. Pain can sometimes be triggered by your child getting cold or hurting herself or by a viral infection, for example, flu, but many times there is no obvious cause. If the pain is severe and the painkiller you are using at home has not worked, it may be best for your child to go to hospital where she can be given stronger pain medicine.

Of course, like everyone else, she may have pain that is not due to sickle cell.

This can be confusing but as she grows up you/she will learn how to tell the difference.

Sudden enlargement of the spleen (acute splenic sequestration)

In this condition the spleen suddenly gets very big and begins to trap lots of blood. This reduces the amount of blood circulating in the body. The blood count drops rapidly and can cause heart failure if a blood transfusion is not given rapidly. This complication is more commonly seen in children who are under 5 years of age. Once the spleen has behaved in this way. it is possible for the same thing to happen again and the doctor may advise that your child has her spleen removed. This operation is called a splenectomy. If your child has had an episode of acute splenic sequestration, it may help if you learn how to feel the spleen for any enlargement in future. If your child appears pale, shows signs of being unwell and her spleen becomes much more enlarged, she will need to see a doctor straight away. Ask your doctor or nurse specialist to show you how to feel for your child's spleen.

Parvovirus B19 infection

This condition is due to a virus infection (parvovirus) which stops the body making new red blood cells for a short time. This causes the haemoglobin to fall to very low levels, requiring urgent treatment. A blood transfusion is usually necessary. Your child can only get this infection once because the body develops immunity.

Chest infection and acute chest syndrome

As children with sickle cell disease are more prone to pneumococcal infection,

they may get pneumonia, an infection of the lung. Sometimes sickling of the red cells can occur in the lung when there is no infection, but the medical signs are the same. For this reason, the term 'acute chest syndrome' is used for both conditions. Your child may have a cough, a fever or chest pain and her breathing rate may be faster than normal. She may also feel pain over her back and abdomen. Your child will need to be admitted to hospital if she has an acute chest syndrome; a chest X-ray will be taken and your child will be started on antibiotics. The level of oxygen in your child's blood will be measured, using a machine called an oxygen saturation monitor. It may be necessary in some cases to give oxygen through a face mask and to give your child a blood transfusion. It is also important that your child breathes as deeply as possible. To encourage her to do so, she may be asked to blow into a tube called an incentive spirometer. (See page 52 for information on blood transfusion)

Painful hip (avascular necrosis of the femoral head)

This is due to sickling in the topmost part of the thighbone. It is sometimes noticed by chance on an X-ray, but at other times it is discovered because it causes pain in the hip and may make your child limp. This sort of pain can usually be managed at home but you should let your doctor know about it. Pain in the hip may last for several months and it may be necessary to avoid bearing weight on the affected leg by using crutches. Avascular necrosis can also occur in other parts of the body, for example the shoulder joint or elbow.

Infection in the bone (osteomyelitis)

Osteomyelitis can be difficult to distinguish from a sickle cell pain episode but it does not occur very often. In both conditions, there may be swelling and tenderness of an arm or leg and the skin feels hot. In the early stages, X-rays are often normal. Your doctor may ask the orthopaedic (bone specialist) doctor to explore the swelling to look for infection. If osteomyelitis is confirmed, intravenous antibiotics will be given for at least 6 weeks.

Blood in the urine (haematuria)

Blood may be noticed in the urine due to sickling of red blood cells within the kidney. It is usually painless and may last a few weeks. There is no particular treatment and the bleeding will stop on its own. There are other causes of bleeding in the urine that are not to do with sickle cell disease so tell your doctor if you notice blood in your child's urine. The doctor will probably ask for kidney scans and urine tests.

Gallstones

When red blood cells are broken down, some of the substances in them go towards making bilirubin, a yellow pigment. This is responsible for the yellow colouration of the whites of the eyes in many children with sickle cell disease. The excess bilirubin may also form gall stones within the gall bladder, a sac which produces bile and lies behind the liver. Most children with sickle cell disease over the age of 10 years have gallstones and these can be shown by doing an ultrasound of the abdomen. Sometimes the stones get caught in the gallbladder tube and cause pain, particularly on the right side of the body. If gallstones start to cause problems, it is advisable to have the gallbladder removed because the stones can sometimes cause a serious infection, known as cholecystitis. Your child can manage very well without a gall bladder and her health will not be affected.

Painful erection of the penis (priapism)

Priapism is caused when sickled red blood cells block the blood vessels of the penis, causing a hard and painful erection. This can occur at any age and is more common at night or in the early morning after a long period of being under warm bed clothing. Going to the toilet to pass urine and empty the bladder often helps to relieve priapism. Your child may need painkillers. A warm bath or shower and gentle walking to improve blood circulation may help. Sometimes the penis becomes soft again on its own without any treatment. If this happens on a few occasions you should let your child's doctor know. If the painful erection persists for longer than 2 hours, your child should be seen in the hospital because an operation may be needed to flush out the red cells that are causing the obstruction.

Do not apply ice packs as this may make the situation worse. There is a leaflet that discusses priapism in more detail ask your specialist nurse or doctor for a copy.

Stroke

A small proportion of children suffer from a stroke (damage to a part of the brain) resulting in weakness down one side. If weakness occurs, particularly if there is no associated pain, your child should be seen straight away. She may need special imaging tests of her brain and a blood transfusion (see page 52 for information about medical emergencies). Sometimes the weakness does not last very long and goes away by itself within a few hours or days but it is still very important that your child is seen in hospital because a stroke may follow. Without blood transfusion it is possible that the stroke may be more extensive and cause more permanent damage. It is usual for the initial signs of weakness to get better after the child has been transfused, but learning problems may persist. Unfortunately there is guite a high risk that another stroke may occur and to prevent this happening monthly blood transfusions are recommended. It is now possible to carry out an ultrasound test called a transcranial Doppler scan (TCD) to see if your child may be at risk of having a stroke (see page 58). It is advisable that this is done on a yearly basis from about the age of 2 years.

Silent stroke

Sometimes the brain can be damaged without there being any sign, such as the

weakness as mentioned above. This can lead to learning problems. It is important that your child's schoolteacher is aware of her diagnosis and can keep a close eye on her progress. If you or her teachers are concerned, it is important that you let your doctor know. A special brain scan can be carried out and other detailed tests, such as a psychological assessment, can be undertaken to look at her learning abilities.

Eye problems

Different problems can affect all parts of the eye and can sometimes affect vision. If your child complains of blurring of vision or pain in her eye, you should consult your doctor immediately.

Headaches

Although headache is mentioned earlier it is repeated here because if it is severe it can be a medical problem that needs attention. Headaches are quite common in sickle cell disease, probably due to an increase in blood flow to the brain. Headaches do not tend to last very long and can usually be treated with painkillers, for example paracetamol.

It is important that your child's schoolteacher is aware of her diagnosis and can keep a close eye on her progress. You should seek medical advice if your child's headaches are very frequent or persist for more than 2 hours at a time. Your child should be seen straight away if as well as a headache she has a temperature above 38.5°C or a rash, is vomiting or has a stiff neck.

Medical Emergencies

Situations when your child needs to be seen by a doctor straight away

Fever Oral temperature of 38.5°C or above

Very severe headache, dizziness or stiff neck

Breathing difficulty Pain or trouble breathing

Pain, if severe and not responding to the pain medicine you have at home

Colour Very pale palms, or lips

Spleen Sudden enlargement

Penis Painful erection lasting for more than 2 hours

Change in behaviour Appearing confused or drowsy or unable to speak

Fits, convulsions Body spasms and loss of consciousness

Weakness, particularly if not associated with pain and affecting one side of the body.

If you have difficulty reaching your GP, take your child to the nearest Accident and Emergency Department and in an emergency call for an ambulance.

Tell the medical and nursing staff that your child has sickle cell disease as soon as you arrive in the hospital.

What to expect if your child is admitted to hospital

Your child may need to come into hospital because she is unwell or because she is to have an operation or a particular investigation or treatment that cannot be done as an outpatient. Being admitted to hospital can be quite frightening for a child and a worrying and daunting experience for the parents and family. If possible, try to make sure that someone your child knows and trusts stays with her whilst she is in hospital. This person can be a family member or a friend but they must be 16 years or older. This is particularly important when your child is young.

Getting to know the children's ward

It may be helpful to get to know the children's ward and some of the staff before your child needs admission to hospital.

• When attending clinic, the staff can arrange for you and your child to visit the children's ward. This is also a good

idea for brothers, sisters, grandparents and other carers.

- Most children's units have booklets or leaflets telling you about the different staff and the facilities available.
- You may be introduced to a play specialist or nursery nurse who can give you ideas on how to prepare your child for a hospital stay.

Try to plan ahead about what you will do if your child needs to come into hospital, especially in an emergency. Consider for example:

- Who will take your child to hospital?
- Who will stay with your child in hospital?
- Who will visit your child and how often?
- Who will look after your other children when you are at the hospital?
- What arrangements have you made with your employer if your child becomes ill?
- How will you deal with the cost of visiting the hospital, or loss of income if you are not able to go to work?

There are usually facilities within most children's units for parents to stay with their children. For a young child, your familiar voice and touch can be very comforting.

Your nurse specialist, ward staff or the hospital social worker are all available if you want help with any of these plans. The key to preparing your child for hospital is to tailor your explanations and activities to your child's age and level of understanding. You know your child best, so you will be able to gauge what she will be able to understand and when.

Some things that may help you

- Let your child know that you feel the hospital visit, procedure or test is the right thing to do. Children can usually sense how a parent feels so it is important to stay positive in front of your child as they will pick up on your worries/anxieties.
- If your child has something that they find comforting to have close by, it may be useful to bring it to the hospital. For example, she may have a favourite toy, book, game or blanket which makes her feel safe.
- While you are in hospital, keep to as normal a routine as possible. We know this can be hard at times but keeping to regular bedtimes and so on can add a touch of normality to a hospital stay.
- Most importantly, let your child know that it is OK to feel many different ways about coming to the hospital such as curious, worried, angry, scared or frustrated. These are perfectly normal feelings and nothing to worry about.

It's alright for your child to let you know if she's worried or in pain. Crying or yelling is allowed; 'being brave' is not always useful. Encourage your child to talk about how she is feeling.

Common reasons for hospital admission

Your child may be admitted to hospital for:

- Pain relief
- Other medications
- Intravenous fluids
- Medical investigations
- Blood transfusion
- An operation

Pain relief

You will probably be able to manage painful episodes at home using paracetamol and ibuprofen or any other painkiller that your doctor has prescribed. If these medicines do not control the pain, your child will need a stronger painkiller and it is likely that she will need to be admitted to hospital. A stronger painkiller, such as morphine, can be given by mouth but if your child is unwell and not drinking, it can be given in a drip into a vein (intravenous) or under the skin (subcutaneous). You should let the doctors and nurses know which painkillers she has already taken and at what time. Your child may know the best painkillers for her and which ones helped in previous painful episodes.

Some parents are concerned about using very strong painkillers, such as morphine, because they can be associated with drug dependency (when the body becomes too used to the medication and cannot do without it). Pain experts suggest that dependency is extremely unlikely to occur if the painkiller is used properly in the early stages of the painful episode and the effect is closely monitored. What is important is that enough pain medication should be given in the early stages to help your child cope better with the pain.

Many hospitals use a series of drawings of faces or bodies to help children indicate where the pain is and whether it is mild or severe. When children are very young, they may not be able to say how bad their pain is and their parents will have to help the doctors and nurses by telling them how severe they think their child's pain is. Older children may prefer to use numerical scales to score the severity of their pain from 1 to 5 or 1 to 10, with 1 indicating 'the least pain' and 5 or 10 indicating 'the worst pain ever', depending on the type of scale used.

When a child is old enough, she can control (within safe limits) the amount of painkiller she gets through a special pump. This method is known as patient controlled analgesia (PCA); the drug is given through a drip in the vein. Generally from about 6–8 years old, most children can start taking part in managing their own pain relief. Children will often turn the pump into a game, using the button on the PCA machine to 'zap' the pain away. This will help your child to feel that she has some control over the pain and will make her feel less frightened and powerless.

Many hospitals have a pain control team to help people with all types of pain. The team is usually made up of experts, such as anaesthetists, psychologists and specialist nurses, who will advise on how best to manage your child's painful episode. The team may advise on other ways to help your child cope with the pain, such as relaxation (see page 111 for details about the Children's Self-help Manual), which can be used with the medications. The play specialist can help you practise some of the relaxation and distraction methods with your child.

Receiving other medications

Antibiotics are commonly given, particularly if your child has a high temperature.

The temperature may be caused by a painful episode and not by any infection and if this is the case the antibiotics may be stopped after a few days when the results of all the tests show that there is no infection. If your child is feeling very unwell, and especially if she is vomiting or not able to take fluids orally, the antibiotics may be given directly into the vein rather than by mouth.

Intravenous fluids (drip)

It is important for children with sickle cell disease to drink regularly. If your child is not able to drink normally, she may need to be given fluids through a vein (intravenous), which is commonly called a drip, to ensure that she gets sufficient fluids to prevent or correct dehydration.

Medical investigations

Sometimes children are admitted into hospital for medical investigations that cannot be done on an outpatient visit, such as investigating why a child snores and whether there is a medical reason that needs to be treated. Depending on the nature of the investigation the admission is usually overnight or for a few days.

Blood transfusion

If your child needs regular planned blood transfusions, this is usually done on a day attendance but sometimes it may need to be done overnight. If this is the case it will be discussed and planned with you.

Going home after a hospital admission

The time when your child is ready to go home is a good time to discuss any questions or concerns you may have about caring for your child. You may be given medicines to take home. Remember you will need to continue penicillin as well.



If your child goes back to school before finishing a course of antibiotics, it may be necessary for her to take the medication to school and you will need to inform the school nurse and/or your child's class teacher. If giving the medication in school is a problem, discuss this with your specialist nurse, clinic doctor, GP or contact one of the sickle cell centres or voluntary organisations listed on pages 107 and 108.

You should expect:

- To be given an expected date of discharge within 24 hours of admission. The expected date of discharge will be reviewed on a regular basis to check that sufficient progress is being made to enable her to be discharged on the proposed day. The expected date may be adjusted during your child's admission depending on developments in the care they are receiving. You should be informed of any developments as they happen.
- To have follow-up arrangements in place prior to discharge. If your child needs a follow-up appointment, this will be made before you leave or the hospital will write to you with the details of the appointment.
- To be given any training or information to enable you to care for your child once she has been discharged.

Sometimes after being in hospital, a child may not return to her normal behaviour pattern when she gets home and may show some of the following:

- Trouble sleeping at night
- Wetting the bed again after being dry at nights
- Wanting more attention than before
- Being more unruly than before
- Asking for a feeding bottle or dummy though she no longer uses one
- Not wanting to be parted from you
- Refusing to go to nursery/school

These situations occur because your child is reacting to having spent time in hospital, away from you and the rest of the family. Usually these problems are mild and do not last long. If they extend beyond a few days or become difficult to cope with, talk to your nurse specialist, doctor, play specialist or sickle cell clinic psychologist.

Blood transfusion

A blood transfusion may be necessary for a number of different reasons which include:

- Worsening anaemia: for example, in acute splenic sequestration or after parvovirus infection (see page 45).
- Acute chest syndrome: to improve oxygen delivery to the body and reduce sickling in the lungs
- Stroke or other problems with the brain.
- To prevent strokes happening: if the transcranial Doppler (TCD) scan shows abnormal findings which suggest that there is a high risk of stroke

- To prevent problems before an operation
- To treat severe or worsening damage to organs such as the lungs, kidneys or liver

Types of blood transfusion

Top-up or simple transfusion One or more units of blood is given through the veins in the arms over a few hours.

Exchange transfusion Blood is transfused into the child through one vein and removed at the same time through a different vein. This allows the amount of sickle haemoglobin in the blood to be reduced quickly without making the blood too thick. This is sometimes done when someone is very unwell or having a stroke.

Long-term blood transfusion This involves giving regular blood transfusions every 3–4 weeks to keep the sickle haemoglobin low and improve anaemia. Regular transfusions eventually lead to iron overload, which can itself cause problems.

Blood transfusion before an operation

Children with sickle cell disease may need surgical operations for problems unrelated to their sickle cell disease, such as removing the tonsils. Other operations which are fairly commonly performed in children with sickle cell disease include removing the spleen and removing the gall bladder. Sickle cell disease can complicate operations and blood transfusions are often given before surgery to reduce this risk. The blood transfusion will usually be given a few days before the operation, usually on a day visit, in order to increase the haemoglobin.

Blood safety

Every precaution is taken to ensure that the blood that your child is given is the correct match for her and that there is no risk of infection. This is done by:

Grouping and cross-matching A small sample of blood is taken to find out your child's blood group. This is then crossmatched against the blood that is going to be given. This cross-matching reduces the possibility of antibodies (see page 98) being made, which might cause problems with future transfusions.

Reducing the risk of infection All donated blood in the United Kingdom is tested for HIV, hepatitis and other infections. Blood donors are also questioned to make sure they are not likely to have infections which might affect the blood.

Religion and blood transfusion

Some people have strong personal or religious reasons for not wanting their child to have a blood transfusion. Medical staff will always try to respect your beliefs if at all possible. However, sometimes a blood transfusion is essential to save a child's life, such as when severe anaemia develops or a stroke occurs. By law medical staff must do everything possible to save your child's life, and in extreme circumstances this may involve giving a blood transfusion against your wishes. If you have strong objections to blood If you have strong objections to blood transfusion, it is useful to discuss this with your doctor, nurse specialist or religious leader before an emergency occurs.

transfusions, it is useful to discuss this with your doctor, nurse specialist or religious leader before an emergency occurs.

Managing iron overload

When blood transfusions are given on a regular basis over a long period of time, more iron than is needed builds up in the body. Excess iron can damage organs such as the liver and heart, so it is important to take medicine to remove the excess iron. This is sometimes called iron chelation and is usually started about a year after regular transfusions. There are three medicines which are used commonly to remove excess iron, these are:

• Desferrioxamine (Desferal)

Desferrioxamine has been used for more than 30 years and is a safe and effective drug. The main problem is that it cannot be taken by mouth and has to be injected, either under the skin or into a vein. Usually a small needle is inserted under the skin and the medication is given slowly overnight using a small pump. Ideally it should be given at least five nights a week. Although desferrioxamine works well, the injections often make it difficult to use reliably.

• **Deferiprone (Ferriprox)** Deferiprone can be taken by mouth, as a tablet or liquid three times per day. It is not often used in sickle cell disease, but may occasionally be used if there is a lot of iron in the heart or other treatments are not working. The main side-effect is to make the white cell count too low, so weekly blood tests are recommended.

• **Deferasirox (Exjade)** Deferasirox is probably the most commonly used iron chelator in the UK. It is taken once per day as tablets which are mixed with water. It is a fairly new drug but seems to be safe and effective. The main side-effect is stomach pains and kidney function has to be monitored carefully.

Developments in the management of sickle cell disease

Sickle cell disease affects people in different ways. Some people are mildly affected whilst others are severely affected, even within the same family. The reasons for this are not always clear but several things have been linked with the severity of sickle cell disease. For example, children who keep making lots of fetal haemoglobin (HbF) as they get older are at lower risk of some complications, such as acute pain and stroke.

Hydroxyurea (also called hydroxycarbamide)

Hydroxyurea is the only drug which has been shown to improve symptoms in sickle cell disease. It might also help prevent damage to organs, such as the kidneys and lungs, and reduce symptoms of anaemia. It has been used in people with sickle cell disease for about 20 years, and some studies suggest that taking it for a long time will increase life expectancy. Hydroxyurea is taken once a day and blood tests are needed every 2 months to monitor its effects.

Hydroxyurea acts directly on the bone marrow, where blood is made, to reduce the amount of sickle haemoglobin. There were some concerns that this could damage the bone marrow and increase the risk of conditions like leukaemia. Longterm studies have not shown any evidence of this and hydroxyurea seems very safe, even in young children. It is also possible that hydroxyurea might increase the risk of infertility, although again this does not seem to be a big problem.

Hydroxyurea might be useful for your child in the following situations

- Bad episodes of pain occurring more than twice per year
- Acute chest syndrome needing treatment with blood transfusion or intensive care
- Abnormal arteries in the brain which rule out being able to use blood transfusion

- Large amounts of protein in the urine
- Severe anaemia (haemoglobin less than 7 g/dl)
- Other evidence that the sickle haemoglobin is causing damage to the body

Bone marrow transplantation (BMT) (also called stem cell transplantation)

This is the only cure for sickle cell disease at the moment. Bone marrow transplantation (BMT) involves taking bone marrow or blood stem cells from a 'matched' brother or sister and giving it to the child with sickle cell disease. Strong chemotherapy has to be given first to remove the child's own bone marrow so that the donor bone marrow will be able to grow successfully in the child's bone marrow.

Whilst this treatment has been done successfully on many patients with sickle cell disease, there are several problems. It is best done using cells from a matched brother or sister when the child is very young, possibly before any complications have arisen and before the severity of their sickle cell disease is known. As the severity of sickle cell disease can be so variable, it is difficult to justify a high-risk treatment like BMT in the majority of people with sickle cell disease. Although 9 in 10 people will survive a transplant, 1 in 10 will not. There may be several unpleasant long-term side-effects. It is often difficult to find a relative with a matching bone marrow and the treatment does not always work even among those who survive the transplant.

Gene therapy

In future it is likely that we will be able to offer gene therapy by replacing the defective gene with a normal gene, but research in this area is still in its infancy. To find out more about any of these developments, talk to your nurse specialist, counsellor or doctor or contact one of the sickle cell specialist centres on pages 102.

In children, blood is usually taken from the back of the hand or in the arm. The doctor or nurse will explain the tests to you and why they are needed.

Medical tests and what they mean

Blood tests

In children, blood is usually taken from the back of the hand or in the arm. The doctor or nurse will explain the tests to you and why they are needed. To make having blood tests less painful the nurse may put a patch of local anaesthetic cream (Emla) on your child's skin to make the area numb or use cold spray. The numbness will wear off after a few hours.

Haemoglobin electrophoresis

This test is done to find out the type of haemoglobin a person has inherited from

their parents (see pages 72–77). This test will also show if there is any fetal haemoglobin (HbF) present. Sometimes it is done to find out how much sickle haemoglobin is in the blood. If your child is having regular blood transfusions, it helps the doctor work out how much blood your child needs.

Everybody has some fetal haemoglobin (HbF) in their blood. In sickle cell disease this varies between from 1% to about 25%. In general, higher levels of HbF reduce the risk of some problems, and doctors will usually measure the HbF level for the first few years of life. After the age of 5 years the amount does not change very much. HbF is also measured if someone is taking hydroxyurea, to monitor its effects.

This test measures all the cells in the blood, including red cells, white cells and platelets. It also measures the haemoglobin level, which shows how anaemic a person is. In sickle cell disease, the normal haemoglobin is between about 6 and 11g/dl. It is useful to keep a record of your child's normal haemoglobin level when she is well, because when she is unwell, the level is likely to drop. Her doctors will need to know by how much it has dropped in order to determine if she needs treatment.

Alpha thalassaemia trait test

Normal adult haemoglobin A (HbA) contains two beta chains and two alpha chains. Sometimes one or more of the genes controlling alpha chain production is absent and this results in alpha thalassaemia trait. If your child has inherited alpha thalassaemia trait (carrier) with her sickle cell disease, it will not cause extra problems and can make some complications less common. Finding out if the trait is present is done by DNA analysis using blood obtained from a simple blood test.

Reticulocyte count

Reticulocytes are young red cells, and the reticulocyte count helps to show how well the bone marrow is working. If the reticulocytes are low in number, it means the bone marrow is not working well, this occurs following parvovirus infection, and is sometimes called an 'aplastic crisis'. High reticulocyte counts often mean that there is a lot of sickling going on.

Blood chemistry

A number of tests are done to check the level of various substances in the blood. These are particularly used to show how well the liver and kidneys are working, and to measure levels of calcium and vitamin D. The tests also measure bilirubin, which is the substance that causes jaundice and can make the eyes look yellow.

Glucose 6 phosphate dehydrogenase (G6PD) deficiency test

G6PD is an enzyme which protects the red blood cells against chemicals. It is very common for people to inherit low levels of this enzyme along with sickle cell disease, which means the red cells are more easily damaged. All babies with sickle cell disease should be tested for G6PD deficiency. If your baby has G6PD deficiency, this is not a big problem, but means she should avoid eating broad beans and taking some drugs, such as certain antimalaria drugs. Your doctor should discuss this with you and give you an information leaflet.

Urine test

Urine testing can show whether there is a urine infection, which might need treatment with antibiotics. It is also used to see if there is too much protein in the urine, which can be a sign of early kidney damage.

X-rays and scans

Your child may need to have X-rays and scans taken for different reasons.

Chest X-ray

This is usually done to look for infection.

Bone X-ray

This is done if there is a history of injury and the bone could be broken. It is sometimes used to look for infection in the bone, but is only useful if the bone has been painful for at least 4 or 5 days. Other bone X-rays are done to look for damage to joints, such as the hip, and to monitor growth.

Ultrasound scan of the abdomen

This can show the size and shape of the kidneys, liver and spleen, and is sometimes done if someone is getting abdominal pain. It can also show gall stones, which are more common in sickle cell disease and can cause abdominal pain.

Echocardiogram

This test looks at the heart to see how well it is working.

CT scan

This is a type of X-ray which can show details of the inside of the body. It involves exposure to some radiation and is usually only done when there are particular worries about the brain, lungs or abdomen.

MRI scan

MRI scans use a very powerful magnet to show the inside of the body and are particularly useful for looking at the brain and bones. The scan is very safe and does not involve use of needles or exposure to radiation. An MRI scan can take up to 30 minutes to finish, so young children under the age of 7 years usually need a general anaesthetic to make sure that they lie still.

Transcranial Doppler scan

It is recommended that children with sickle cell disease have a transcranial Doppler (TCD) scan every year from the age of 2 years, until 16 years of age. This scan can detect early damage to arteries supplying blood to the brain, which occurs in a small number of children with sickle cell disease. If the scan shows any abnormality it is usually repeated a week or so later. If the abnormality is still there, doctors will discuss how to prevent further damage to the arteries. This will usually involve starting regular blood transfusions.

Other scans or special tests may be requested and these will be explained to you by your doctor.

It is recommended that children with sickle cell disease have a TCD scan every year from the age of 2 years until 16 years of age.



Giving your child space to grow and become independent is an important part of helping her to cope with her sickle cell disease.



Living with Sickle Cell Disease

Feelings and family relationships	62
Practical issues for coping	66
Social care and welfare rights	
Pregnancy and future births	
Questions parents often ask	

Feelings and family relationships

How you may feel when told that your child has sickle cell disease

Parents go through different emotional feelings when they are first told that their newborn child has sickle cell disease.

If you did not know that you and your partner have sickle cell trait or any other unusual haemoglobin before having your baby, the chances are that the diagnosis of sickle cell disease will have come as a shock to you and your family. You may find it difficult to accept, especially if it is unexpected. You may feel upset, angry or guilty that you have unknowingly given your child this condition.

You may disbelieve the diagnosis, feel confused, anxious, depressed or even frightened because you do not know how this condition is going to affect your child and the rest of your family. You may feel helpless because you are unable to take away your child's illness. If you are religious you may feel like blaming God or feel that God does not care about you anymore. You may ask "How could God allow this condition to affect my child?" Some parents go through a behaviour change, resenting everything and everyone around them and hating this 'disease' that appears to have come uninvited into their family. Some or all of these feelings are common and natural when parents are told that their child has a long-term illness such as sickle cell disease.

Sometimes these feelings will go away quickly and you will feel you have come to terms with the illness only to find yourself having these feelings again at a later time. For example, this may happen when your child has her first sickle cell illness. Do not be alarmed if this happens. Most of the time feelings and emotions are beyond our control; we just feel them and have to accept them when they occur. People have different ways of coping with their feelings, but the first important step is to recognise how you feel and go through the experience without feeling guilty that you feel the way you do.

Public attitude to sickle cell disease

The impact of sickle cell disease on your child and family can also be determined by what other people think about it and how they respond to you and your child's illness. Many people have little or no knowledge of sickle cell disease, and there are a lot of myths, taboos and wrong beliefs. Some people think that it is a condition that affects only black people – this is not true. Although it is more common in black people, it can occur in any racial group and depends on the haemoglobin an individual has inherited from both parents. Some people hold strong cultural or religious beliefs. For example, some people believe that a child has been born with this disease because God is punishing the child's parents or family.

Unfortunately, these myths and cultural beliefs from the public, friends, or even family members may lead to a negative

attitude towards children with sickle cell disease or to the labelling of the child and their family. As a parent this may make you feel sad, rejected and ashamed that you gave your child this condition.

These attitudes within your extended family, community or society create an opportunity for you to teach others about sickle cell and how it affects your child and family and help dispel such wrong beliefs.

Who can help?

It may help to talk about these feelings initially with a friend, a member of your family, your religious leader, nurse specialist/counsellor, health visitor, doctor, other health worker, social worker or anyone you trust to understand how you are feeling. They will be able to support you as you go through these feelings and experiences. Sometimes talking to other parents who have been through a similar experience or talking to adults with sickle cell disease will help to reduce your fears and concerns.

However, if you find that it is still difficult to cope you may find it helpful to ask to see a psychologist. A psychologist is a specially trained healthcare professional who helps people deal with personal issues and emotional problems affecting their lives. A psychologist is not a psychiatrist. They do not deal with mental illness and will not prescribe any medication, but will talk to you in depth about your feelings and help you determine what to do about a problem. Seeing a psychologist does not mean you or your child is 'crazy' or that As you learn more about your child's condition it will become less frightening or worrying.

there is something wrong with you or your family. It means that you are taking an active step to prevent some of the consequences of stress, which comes with having a family member with any chronic illness. Talk to your doctor or nurse if you wish to see a psychologist.

As you learn more about your child's condition it will hopefully become less frightening or worrying. You will get to know what things affect your child as an individual. You will learn how to manage and plan your child's care and where to get help and support when you need it. Most importantly, your child will be developing her own individual personality to become that little person you get to know and love.

As you get to know what you can do to help your child and family live as normal a life as possible, you will realise that sickle cell disease need not be as fearful as you first imagined. The unknown is often more frightening or distressing than reality. There are a lot of myths about sickle cell disease. If you hear anything that worries or concerns you, talk to your nurse specialist or doctor at the clinic. You may find that these stories are just 'old wives' tales or half-truths. Social research has shown that many families with a child with sickle cell disease tend to be much more supportive of each other, develop strong ties, cope very well emotionally and build effective mechanisms for dealing with the illness. This is one of the positive aspects of having a child with a chronic illness like sickle cell disease.

Your young child with sickle cell disease

Children with sickle cell disease are often very strong psychologically and emotionally and are able to cope with their illness. Your child's ability to cope with her illness depends on a number of things, such as the severity of the illness, her personality, your attitude to the illness and your ability to handle your child's and other family members' feelings.

Your child may feel guilty because of her illness and that she may be causing a lot of worry for the family emotionally and possibly financially. Giving your child space to grow and become independent is an important part of helping her to cope with her sickle cell disease. Many children come to understand their illness around age 6–7 years, when they may realise that their condition is permanent. This may create fear and anxiety for your child and she will need all your support to come to terms with this knowledge about herself. Your child may start to blame you or show signs of resentment towards you for giving her this disease, or she may be jealous of her siblings who do not have the disease. She may have difficulty relating

to other children at school, especially if her teachers and classmates have little or no knowledge of sickle cell disease, or she may try to be very brave about it all.

The way you personally deal with pain and symptoms may conflict with the images that your child sees on television and outside of the home. Children need people to believe them when they say they are in pain or feel unwell and for adults to help them learn to cope with pain or get relief and get better. Developing a relationship where your child feels secure in telling you and others when she is in pain or feeling unwell is an important start to your child developing a positive attitude to her illness. She learns to trust her body's messages and herself to interpret those messages accurately and, more importantly, she learns to trust you and those caring for her, including her teachers at school

Giving your child positive images of herself, showing her that you love her even though you may not love her illness, is an important part of your child being able to develop a positive attitude which will prepare her for living with her illness even when you are not there. It is tempting to over-protect a child with a chronic illness, but this can do more harm than good for the child as they face society outside of the home. It is important to raise your child with sickle cell disease in the same way as you would your other children. Every child needs care, love, support, encouragement and where necessary discipline and punishment when they misbehave. Your child has to learn

the difference between what is right and wrong, what is acceptable social behaviour and what is not, even if they have sickle cell disease.

Your teenager (adolescent) with sickle cell disease

Most children and their parents find the teenage years a difficult time. Sickle cell disease may make this time even more difficult. Your child may only now start to understand sickle cell disease and what it means for her future. She may find this a bit daunting or even frightening, as she starts to think about choosing a career, building intimate relationships and possible parenthood. On the other hand she may be more emotionally mature than her friends.

Sometimes the frequency of painful episodes and other sickle-related illnesses increases at this time because of hormonal changes going on in the body and changes in social lifestyle. Adolescents may find themselves spending more time in hospital, which can be very disruptive to their lives. They may find it hard to keep up with work at school, college or university or to take part in sports and social activities. If you child has frequent episodes of pain, illness and hospitalisation she may envisage a life which is constantly associated with pain and hospitals. These thoughts may trigger feelings of depression and she may need some emotional support and encouragement during this stage.

Your child may want to join in adolescent fashions, which in some cases may not be

good for her health, for example, wearing skimpy clothes when it is cold, smoking, drinking alcohol, staying out late and getting too tired physically. Like any other teenager, your child can find adolescence a distressing time, and she will need a lot more encouragement and support. It is sometimes helpful to talk to someone who knows about and has lived with sickle cell disease and how it can affect a person's life, an older person with sickle cell disease perhaps.

Coping with sickle cell disease

As your child gets older she needs to learn to cope with her illness effectively and to recognise that she can play an active part in keeping herself well, reducing the chances of getting ill and coping with painful episodes when they occur. A self-help manual aimed at children with sickle cell disease has been developed by a specialist psychologist. It may help your child to learn about her condition and the various techniques that she can use to deal with painful episodes as well as ways she can manage other aspects of living with sickle cell disease.

Brothers and sisters

Brothers and sisters may feel ignored, rejected, jealous, and even angry at the amount of attention you are giving to your child with sickle cell disease. Sometimes siblings may feel guilty that they do not have the illness and their brother or sister has it and is suffering so much pain when they are not. It is also important for siblings to understand that your child was born with sickle cell disease, so that they will not have the fear of catching it.

How to manage brothers' and sisters' feelings?

You will need to help siblings understand that their feelings are natural and that you are there for them as much as for the child with sickle cell disease. Let them know you love them and want to continue giving them as much of your time as you can. Give them time to talk about their feelings and encourage them to take part in caring for their sibling if and when appropriate. Try to share your time equally with all your children, recognising that each child has different needs at different times.

Share how you feel so your family know that you all have needs, including you and your partner. This will help to build trust, encourage mutual support and family togetherness, especially when your child with sickle cell disease is unwell.

Dealing with grandparents and other family members

Other members of the extended family, especially grandparents, may be anxious as they start to understand how the family connection and genetics work, and they may feel guilty about the part they have played in passing on this genetic condition through the family line.

Encourage grandparents and other family members to help support you and your child with sickle cell disease. Teach them about sickle cell disease so that when required they are able to help care for your child when you are not there. Otherwise they will worry that they would not know what to do during a painful episode or emergency. If you have difficulties answering their questions talk to your nurse specialist / counsellor, health visitor or doctor. Ask them to help you explain about sickle cell disease to your children and other family members if necessary.

Practical issues for coping

Having a child with a chronic condition often creates extra demands and challenges the family's capacity to cope. This is especially so if the child has an unpredictable condition like sickle cell disease. Demands on a parent's time, energy and financial resources may make the situation more stressful.

Forward planning

When your child is first diagnosed, money and career is probably the last thing you will see as important parts of your life, but they are and it is worth talking about these as soon as you feel able. Many parents find that forward planning is the key to making the situation less stressful. They are better able to adjust to the economic changes and they gain better security.

Each family's situation is unique. You will need to look at your family's specific circumstances. For example:

- Number of children in your family and their age
- Are you a lone parent or couple?

- Do you have the support of an extended family and friends?
- What are the family's income, expenditure and basic financial needs?
- Do you have security in your living circumstances e.g. do you own your home, have a mortgage, or is your home rented?
- How long will it take to pay off your mortgage?
- Do you have an insurance policy to help protect the family if anything happens to the bread winner?

Only you will be able to answer these questions realistically. Take time to plan and look at the various options available to you, it will enable you to feel confident and better able to manage your circumstance. But remember, don't panic or take any major decisions too quickly. Wait until you feel able to do so. Life is not a race. It is to be lived one day at a time.

The working parent

Having a child with sickle cell disease may make it more difficult for one or both parents to go out to work and maintain a career, especially if there is little or no extended family support. This will have an effect on the family's income.

Questions which parents often ask about employment issues

Can I go out to work? What hours can I work? Can I get home quickly if my child becomes unwell suddenly? This will depend on your personal circumstances as stated above; secondly, the skills that you have to offer employers and the distance between your place of employment and your home. You may be able to negotiate with your employer to have flexible working hours, work parttime, job sharing or work from home.

> Share how you feel so your family know that you all have needs, including you and your partner.

What and how much do I need to tell my employer, especially if I need to take more time off work than usual, and how will time off work affect my rights as an employee?

This depends on the type of work you do and how flexible your working life is. Telling your employer about your personal circumstances is your choice and you will need to weigh up the advantages and disadvantages. If you feel that your employer will be sympathetic if and when you need their support and cooperation when your child is unwell then it is definitely an advantage to tell them about your situation. Some employers are familyfriendly and will allow time off work for caring for a sick child or relative.

Being truthful and honest with your employer from the outset is usually

useful; your employer is likely to be more receptive and accommodating when you need time off. Talk to your social worker or local citizen's advice bureau (CAB) for further information about your statutory entitlements to 'carer's leave' and other entitlements whilst working. You can also check this with your union or professional association.



What type of job can I do that will be flexible enough for me to cope with my child's unpredictable illness and will my employer understand that I may have to have time off or leave during normal working hours if my child is unwell?

This will depend on the type of work that you do and whether it is flexible enough for you to be able to negotiate your working hours. For example, could you do some of the work from home? Could you come into work at weekends or work in the evenings when your partner or family helpers are available to help with child care? You will need to be realistic about the level of flexibility your employer can allow.

A job centre or careers adviser will help you look at the skills and qualifications that you have already and help you consider whether you should continue in the same job or career. It may be possible to do the same job but working more flexibly. The Skills Funding Agency may be able to help with offer schemes and grants for skills and jobs training. Your job centre will be able to provide information about this, especially if you are thinking of a job or career change.

Who will be competent enough and willing to look after my child with sickle cell disease when I am at work?

You will need to explore your personal family circumstances and consider whether you have sufficient family support to be able to go to work full-time or part-time.

Health /social care professionals will help you look at some of the range of options for suitable day care if you wish to go back to work. Check if your employer has a day care scheme which caters for children with special needs. The health visitor/nurse specialist or social worker will also advise on how to access respite care for your child if and when it is needed.

If you need to use outside carers such as nannies, child minders and nurseries it will be necessary to educate the persons who will be caring for your child. Seek the support of your health visitor and or specialist nurse.

Do I need to take out a health or life insurance? What are the benefits or limitations? What do they cost, can I afford it and is it worth having?

This will depend on your personal financial circumstances and your personal values and what you want to do with your life. Talk to an independent financial adviser who will help you explore your personal situation and reach a decision that suits you and your family's needs, but make sure you talk to a reputable broker.

You may need to get practical information and advice to help you plan ahead. Talk to your social worker, citizens advice bureau (CAB), or look in library directories or search for information on the internet, for a list of useful websites see page 112. These will help you locate where to access and get the range of information you need for your forward planning: Financial advisers are available in banks, building societies and debt counselling centres. They can help you plan long-term. For example, they will look at whether there are any tax concessions you are entitled to and are not claiming; whether you have any assets which can bring additional income; whether you should consider an insurance policy to protect the family's income.

If you have a social worker attached to your local specialist centre or hospital discuss your employment and financial advice needs with them or visit the local CAB.

There are a number of useful practical guidebooks from reputable bookshops which may help plan and organise your family life so that having a child with sickle cell disease does not create undue stress for you and the rest of the family.

Social care and welfare rights

Although it is well known that many people with disabilities and their carers are unable to work, few are aware of their entitlement to benefits and how to claim these. As a result they may be living in poverty.

Information and leaflets regarding benefit entitlement and their rates can be obtained, free of charge, from your local job centre plus office, social security office or job centre. Some leaflets can also be found in post offices. Leaflets on housing benefit and council tax benefit are available from your local council.

You can get more information from the Department for Work and Pensions, job centre plus and the Pension Service's websites. Their addresses are: www.dwp.gov.uk, www.jobcentreplus. gov.uk, www.thepensionservice.gov.uk

The Benefit Enquiry Line is a free confidential telephone service set up for people with disabilities, their carers and representatives.

Phone: 0800 88 22 00 Text phone: 0800 24 33 55

Disability Living Allowance (DLA) Helpline gives advice on existing DLA claims and send out application packs to new claimants.

Phone: 0845 712 3456 Text phone: 0845 722 4433 The Citizen's Advice Bureau (CAB) will be able to advise you on a range of earningsrelated and other benefits which you may be entitled to, whether you are working or not, this may include housing, welfare and state benefits. They will advise you on whether you are entitled to family income support, invalid care allowance, disability living allowance, family fund and a range of other means and non means-tested benefits. At the time of going to print a new benefit called universal credit was scheduled to be introduced. It is planned that this will gradually replace many of the welfare benefits listed here.

Many local sickle cell & thalassaemia centres also offer welfare advice and or are able to direct you to local areas for support.

Support to purchase essential items such as a washing machine, a fridge, or clothing can be applied for through your local community support worker, social worker or specialist nurse or counsellor. Eligibility for meeting the criteria when applying for welfare grants are usually based on your income and the severity of the individual's disability.

Voluntary organisations such as the Sickle Cell Society can also offer some financial assistance for essential items. Discuss applying for the social welfare fund with your specialist nurse, social worker or welfare adviser.

Pregnancy and future births

Since you already have one child with sickle cell disease, there is a possibility of your having another child with sickle cell disease if you are with the same partner, or if you have a child with a different partner who also has sickle cell or any other unusual haemoglobin. Knowing this means that planning to have another child may be an emotional and worrying time for you. It may be useful to talk to your nurse specialist/counsellor, health visitor or doctor when you are planning to have another child. They will tell you about the services and options available to you.

What are the chances of having another child with sickle cell disease?

If you have a new partner it is important to get your new partner tested. To work out which haemoglobin type your child could inherit you will need to know which haemoglobin type you and your partner have.

How do we find out which type of haemoglobin my partner and I have?

If one or both of you have not been tested for sickle cell you will need to have a special blood test called haemoglobin electrophoresis and a full blood count. This test can be done by your GP or you can visit one of the sickle cell and thalassaemia centres listed on pages 102–106.

What can our child inherit?

Remember the chances are the same for each and every pregnancy.




Here are a few examples:

Example 1

If both parents have the usual and most common haemoglobin combination AA (HbAA), EACH and EVERY time they are expecting a child:

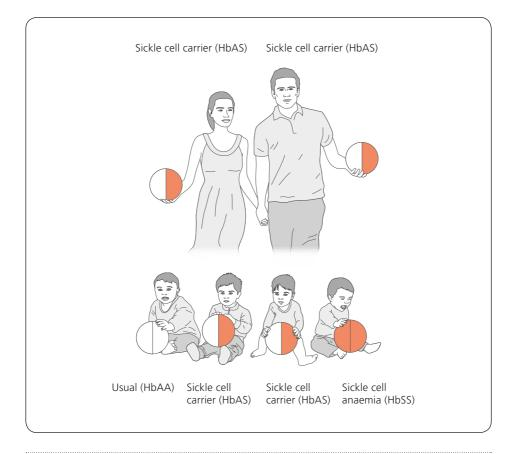
There is a 4 in 4 chance (100%) that their child will inherit the usual and most common haemoglobin combination (HbAA).



If both parents are sickle cell carriers of, haemoglobin AS (HbAS), EACH and EVERY time they are expecting a child:

There is a 1 in 4 chance (25%) that their child could inherit the usual haemoglobin

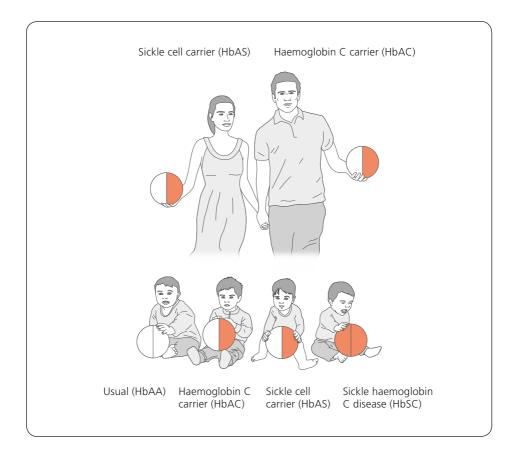
(HbAA), a 2 in 4 chance (50%) that their child could be a sickle cell carrier (HbAS) and a 1 in 4 chance (25%) that their child could inherit sickle cell anaemia (HbSS.)



If one parent is a sickle cell carrier (HbAS) and the other parent is a carrier of haemoglobin C (HbAC), EACH time they are expecting a child:

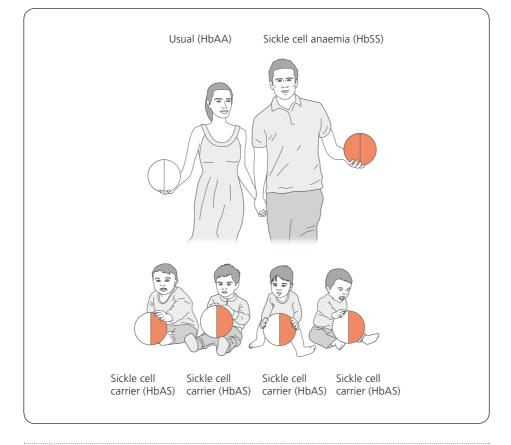
There is a 1 in 4 chance (25%) that their child could inherit the usual haemoglobin

(HbAA), a 1 in 4 chance (25%) that their child could be a haemoglobin C carrier (HbAC), a 1 in 4 chance (25%) that their child could be a sickle cell carrier (HbAS) and a 1 in 4 chance (25%) their child could inherit sickle haemoglobin C disease (HbSC).



If one parent has the usual haemoglobin (HbAA) and the other parent has sickle cell anaemia (HbSS), EACH and EVERY time they are expecting a child:

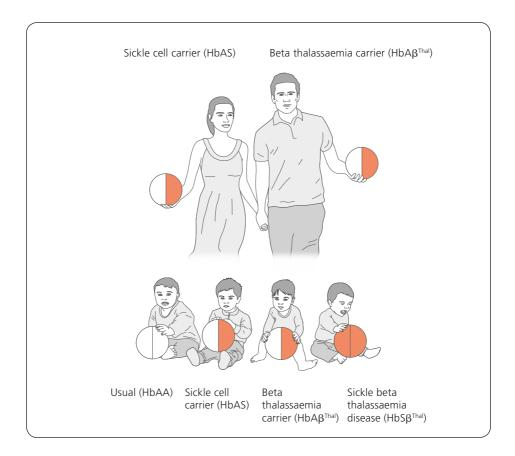
There is a 4 in 4 chance (100%) their child will be a sickle cell carrier (HbAS).



If one parent is a sickle cell carrier (HbAS) and the other parent is a beta thalassaemia carrier (HbA β^{Thal}), EACH and EVERY time they are expecting a child.

There is a 1 in 4 chance (25%) that their child could inherit the usual haemoglobin

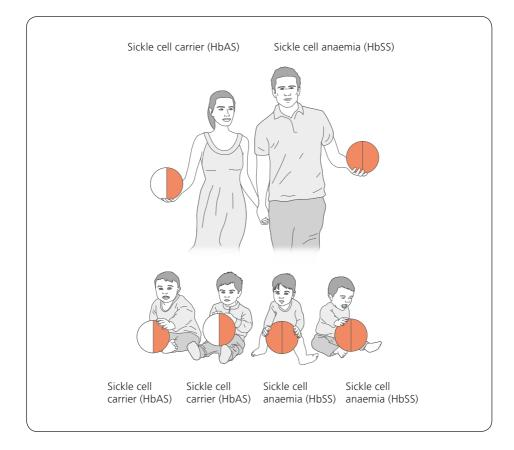
(HbAA), a 1 in 4 chance (25%) that their child could be a sickle cell carrier (HbAS), a 1 in 4 chance (25%) that their child could be a beta thalassaemia carrier (HbA β^{Thal}) and a 1 in 4 chance (25%) that their child could inherit sickle beta thalassaemia disease (HbS β^{Thal}).



If one parent is a sickle cell carrier (HbAS) and the other parent has sickle cell anaemia (HbSS), EACH and EVERY time they are expecting a child:

There is a 2 in 4 chance (50%) that their child could be a sickle cell carrier (HbAS) and a 2 in 4 chance (50%) that their child could inherit sickle cell anaemia (HbSS).

Remember that in all these examples, the four possible chances are the same for each and every pregnancy



Can a pregnancy be tested before birth?

There are a number of ways of testing to find out if the fetus growing in the womb has a genetic condition. These tests are called pre-natal diagnosis (PND). They will tell you which haemoglobin type the fetus has inherited from you and your partner. It is worth thinking about these options before you become pregnant so that you will have had a chance to find out as much as possible about the tests beforehand.

The type of test you are offered will depend on how many weeks pregnant you are. There are two types used commonly: chorionic villus sample (CVS) and amniocentesis. Most women will attend a regional fetal medicine centre in a hospital as an outpatient. The procedure may require local anaesthetic but not always.

Types of prenatal diagnosis tests

Chorionic villus sample (CVS)

This test can be done after 10 weeks of pregnancy. A small piece of the placenta (this is what will develop to become the afterbirth later in pregnancy) is taken and sent for testing. The result is usually available within one week.

Amniocentesis

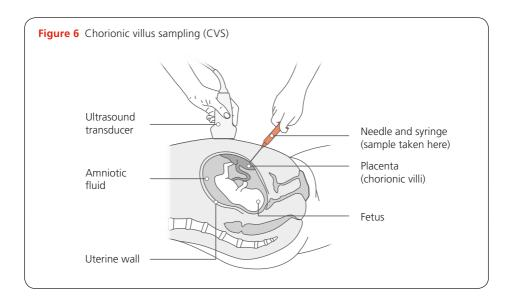
This test can be done from around 14 weeks of pregnancy. A small amount of the liquid around the fetus, called amniotic fluid, is taken and sent for testing. The

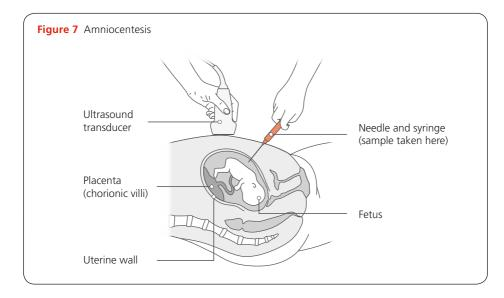
result is usually available within one week. The sample for chorionic villus sample and amniocentesis is not taken from any part of the growing fetus. There is an increased risk of miscarriage, of about 1%, as a result of having these diagnostic tests. The risk calculation does not take into account the miscarriage rate that can occur in some pregnancies even where no test is done.

When planning to have another baby, if you wish to consider having any of these tests or you want to find out more about them talk to your GP, nurse specialist/ counsellor, or someone at any of the specialist centres listed on pages 102–106. The decision to have a pre-natal test rests with you and your partner. The healthcare workers are there to give you information which will help you whilst trying to make a decision. They will not force you to make a decision either way.

What if the result shows that the fetus has sickle cell disease?

You may have thought about what you would do if the result shows that the fetus has sickle cell disease. It could be that you decided to have the test so that you can prepare for the arrival of the child. It is possible that you wanted to avoid having a child, or another child, with sickle cell disease and were planning on terminating an affected pregnancy. In either case, it may be useful to discuss your feelings with your doctor or nurse specialist.





They are there to support you and your partner, no matter what decision you make about the pregnancy.

If you decide to terminate the pregnancy, this will be arranged for you and you will be given as much support as you need to come to terms with what can be an emotionally difficult time for you, your partner and other family members. If you decide to continue the pregnancy you will be offered support right through the pregnancy.

There is an organisation called Antenatal Results and Choices (ARC) who offer additional support to parents who are making choices about an at-risk pregnancy (see page 110 for their details).

What will happen after birth?

Whether you chose PND or not, or if having had PND you decided not to terminate an affected pregnancy, you will be supported in your decision as you prepare for the arrival of your baby. If you have not had a child with sickle cell disease before this gives you an opportunity to find out as much as you can about sickle cell disease, perhaps talk to parents who have looked after a child with the condition.

It is recommended by the NHS Sickle Cell and Thalassaemia Screening Programme that where a couple is known to be at risk of having an affected child the baby must be offered testing as soon as possible after birth, and this is done in most hospitals usually on the day of birth or within a day or two but before the baby goes home. All babies born in England are tested for sickle cell as part of the national routine heel-prick blood test offered 5-8 days after birth. This test will show whether the baby has sickle cell disease or not, and, if the result indicates the condition, will be referred for specialist care.

Pre-implantation genetic diagnosis

Pre-implantation genetic diagnosis (PGD) is another possible option for couples who do not want to have a child with a genetic disease like sickle cell anaemia (HbSS) yet feel, for whatever reason, unable to consider termination of an affected pregnancy. At the moment PGD can only be offered to couples who are 'at risk' of having a child with sickle cell anaemia (HbSS) or sickle haemoglobin C disease (HbSC). The couple must also meet a number of criteria, for example, be nonsmokers and the woman must not be under or over-weight.

The process involves giving the woman drugs over several months to stimulate her ovaries to produce mature eggs which are then removed and fertilised in the laboratory with sperm obtained from her partner or donor if she wishes to use this alternative.

The developing embryo (fertilised egg) is then tested for sickle cell anaemia or sickle haemoglobin C disease, but not for other types of sickle cell disease or other genetic conditions. If the embryo does not have these sickle cell diseases the fertilised egg is placed in the woman's womb with the aim of establishing a pregnancy. This process is often referred to as 'in vitro fertilisation' (IVF) or 'test tube baby'. The success rate, sometimes referred to as the 'take home a baby' rate is about 20% in other words about 1 in 5 attempts will result in a baby being born.

Although IVF has been done for over thirty years, PGD is a fairly new development for couples at risk of having a child with sickle cell disease and few hospitals offer this service. Although it is provided in NHS hospitals only 50% of couples are able to get NHS funding. Others have to pay for the service, which costs approximately £8,000 to £10,000 (at time of going to press) per cycle, this include all the drugs required for the treatment.

When planning to have another baby, if you are interested in PGD discuss this option with your doctor, specialist nurse, or contact one of the specialist centres listed on pages 102–106 you can also get more information from the following websites http://pgd.org.uk/ www.sheffieldchildrens.nhs.uk/PGDservice-desc-Clin-Gen.htm

Questions parents often ask

How will I know if my child is having sickle cell pain?

This is the question most commonly asked by parents, especially when their child is newly diagnosed. They are worried that they may miss the signs and their child will be in unnecessary pain. As a parent you get to know your child better than anyone else. If and when she is in pain you will notice a change either in her behaviour or her mood, even when your child is still very young. There are also some tell-tale signs. For example, has she got a temperature, is she sweaty, has she got unusual swelling of any part of her body, is she hugging a part of her body, is she refusing to feed? (See page 40 for information about managing illness).

At what age will sickle cell-related problems start?

This is unpredictable. A small number of children will have a sickle-related illness by the time they are six months old, others between six and twelve months. Others may not experience any symptoms until they become toddlers. It also depends on the type of sickle cell disease your child has and how it affects her as an individual. Some people have no sickle-related episode for several years, even into adulthood, especially those with milder forms of sickle cell disease such as HbS $\beta^{+ Thal}$.

Do I need to give my child a special diet?

Although your child has sickle cell disease she is able to eat the same foods as the rest of the family and does not need a special diet. As long as she is eating a balanced diet there is no need for you to worry. Because children with sickle cell disease use up a lot of their energy in keeping well they tend to be thinner than their peers, therefore some specialists suggest increasing the calorie intake a little, for example giving her more proteinrich foods such as meat, fish and other foods. Ask your health visitor or specialist nurse about this. Your child may have a smaller appetite than her brothers and sisters, but this is nothing to worry about. Most children will eat enough to keep themselves well. Many parents suggest that it is best not to make too much fuss about diet because it often makes the situation worse. Talk to your health visitor, doctor or specialist nurse if you are worried about your child's eating habits. (See page 20 for information about diet).

If sickle cell is so common why have I never heard of it?

It is possible that no one has ever mentioned it to you before, or you have not paid much attention to it as it has not affected you directly before. It is more common in certain groups and depends on where your ancestors came from originally. For example, one in ten African-Caribbean, and one in four West Africans have sickle cell trait, which is a healthy carrier state.

Is it only black people who have sickle cell disease?

Having sickle cell disease or trait is not related to the colour of one's skin. It depends on where one's ancestors came from originally. This determines the genes which can be inherited. Although sickle cell is less common in some racial groups it does occur infrequently. For example, it can occur in white northern Europeans.

Can my other children or anyone else catch sickle cell disease from my daughter?

It is not possible to catch sickle cell disease, because it is not an infection. Sickle cell disease is inherited. Your child inherited her genes from you and your partner. Genes are passed on from one generation to the next, from both sides of the family. (See pages 72–77 for an explanation of inheritance).

Is there a cure for sickle cell disease?

There is a cure for sickle cell disease called 'bone marrow transplantation' or BMT for short, but this cannot be offered to all children with sickle cell disease for a number of health reasons (See page 55 for more details).

Will my child be able to have children?

Because your child has sickle cell disease it does not mean that he or she will be infertile. Sickle cell disease in itself does not cause infertility except in cases where there is damage to the reproductive organs. For example, a small number of boys and men have repeated episodes of 'priapism', an involuntary painful erection of the penis (see page 46). On rare occasions priapism may cause impotence and treatment may be required to try and correct the impotence in adulthood.

Will my child die before the age of 21?

A person with sickle cell disease dying by age 21 is a common myth in West Africa. People with sickle cell disease can live the same number of years as anyone else, provided they maintain good health and receive appropriate health care when they are unwell. Sadly, due to complications of sickle cell disease a small proportion of people with this condition may die at a younger age than the average person.

Will giving my child antibiotics (penicillin) every day harm their immunity?

Children with sickle cell disease are prone to infections and especially pneumococcal infections. This is because their spleen does not work properly from very early childhood. Research has shown that giving a low dose of penicillin daily can prevent some pneumococcal infections and help prevent death. If the child develops another type of infection, there are other antibiotics that can be prescribed by your doctor. It is very important that you give your child penicillin daily as this can make a difference between life and death. Talk to your specialist nurse or doctor before stopping it.

Can herbs cure my child's sickle cell disease?

There is no known herb which has been proven through research to cure sickle cell disease.

At the moment it is not clear which herbs or natural remedies may help relieve the symptoms of sickle cell disease. For a drug or herb to be licensed by the government and recommended by health professionals, it needs to be tested to make sure the product is safe, that it works and that it will not cause any harm or make a person's condition worse.

Will my daughter have menstrual periods?

Most young girls with sickle cell disease may start their menstrual periods a little bit later than their friends, but this is nothing to worry about; they will start eventually. If your daughter has not started her menstrual periods by the age of about 16 years or you are at all worried, it is worth talking to your GP or specialist doctor at the hospital. Delay in starting menstrual periods may be due to other causes, which are not necessarily related to sickle cell disease.

Will my daughter's periods be more painful because of her sickle cell disease?

Some women and young girls who do not have sickle cell disease experience mild, moderate or even severe period pain. If your daughter has this it is not necessarily due to her sickle cell disease. It is worth taking the general advice given to women who experience period pains. Your child's GP, practice nurse at the surgery or pharmacist at the chemist will be able to advise you about period pains.

I thought sickle cell protects against malaria, so why do I have to give my child an anti-malarial drug when we go to a malarial zone?

Those with sickle cell trait who live in malarial areas of the world develop some resistance to malaria. Even though they can get malaria it tends to be mild and will not be as severe as it is for those who do not have sickle cell trait. However, if a person moves away from a malarial area they quickly lose this partial resistance to malaria and need to take the same precautions as anyone else.

Those with sickle cell disease react very badly to malaria. Therefore, if your child is going to an area of the world where malaria is common, especially in tropical countries, it is important that she has adequate protection, because malaria can be fatal in people with sickle cell disease. (See page 31 for information about antimalarial drugs).

Why is sickle cell pain more common in cold windy weather?

If the skin cools down very rapidly, for example after getting caught out in the rain without protection, or if it is a cold windy day and the skin is exposed, the chilling of the skin can cause a painful episode.

Can sickle cell disease cause death?

The complications of sickle cell disease can cause death. This is why it is important for parents, carers and individuals with the condition to learn as much as they can about it so that they can help reduce the likelihood of complications. Sadly, even if you do all the right things to prevent complications, they may still occur and result in death. It is important for parents to know that it will not necessarily be their fault or anyone else's if their child dies.

Can my son be circumcised?

In the UK doctors do not recommend circumcision for a boy unless there is a particular medical reason. Doctors usually advise against it in all children because of the risk of bleeding and infection. Your son's sickle cell disease will not be made worse if he is circumcised for religious or social reasons. Female circumcision is illegal in the UK.

I have sickle cell trait. Can I donate blood and or bone marrow?

Yes, you can be a blood or bone marrow donor. Remember you are a healthy carrier.

Sickle cell trait is in your red blood cells. There are other parts of the blood which can be separated out and are just as vital as the red blood cells: white blood cells which fight infection, platelets which help the blood to clot, plasma which is the blood's water, all these are still very useful. You could donate bone marrow to a brother or sister with sickle cell disease if you were a good 'match'.

Parents are often worried about their child receiving donated blood, but all donated blood is tested very carefully in the UK and other developed countries. In the UK blood transfusion centres do not usually recommend using a parent or other family member's blood.

Can I give my blood to cure my child's sickle cell disease?

Blood cannot cure sickle cell disease. It may help reduce symptoms provided it is given regularly because blood cells have their own life span. Normal red blood cells live approximately 120 days before they are destroyed by the body, but the body is constantly making new cells to replace these. Blood needs to be carefully cross-matched to make sure the donor's and the recipient's blood matches exactly. If your blood matches your child's and you donated blood which is then given to your child, that blood would still only live in your child's body for a maximum of 120 days. In addition you can only safely donate blood about twice a year because you need your blood yourself. Meanwhile your child's bone marrow is constantly making red blood cells that can sickle and these will eventually replace the blood which was transfused.

Why does my son have more sickle cell crises than my daughter?

Sickle cell disease affects people differently, even two people with the same mother and father. It is important not to compare them. Manage them according to their individual experiences of their disease and their individual needs.

Could my child's sickle cell disease be due to someone putting a curse on my family through witchcraft?

No, sickle cell disease is inherited through the genes and occurs even in countries where they do not believe in witchcraft. In some communities there are many myths and superstitions surrounding sickle cell disease and these are untrue. If you have a religious background it may be worth talking to your religious leader or specialist nurse about it. Many specialist nurses in the UK share your cultural background and some may share the same religious background as you. They may be able to help you examine this aspect if it is worrying you. You can also contact one of the voluntary organisations listed on page 107 and 108.

Should I allow my child to go swimming?

Sickle cell disease affects individuals differently. Some people can cope with strenuous exercise like swimming; others find this may bring on a painful episode, particularly if the water is cold. Always make sure that your child wraps up quickly with a large bath towel after swimming to avoid chilling of the body. Take extra care to make sure her hair is dry because babies and children lose a lot of heat from their scalp. It is important not to stop your child from living as normal a life as possible. Doing any activity which they enjoy makes life more pleasant, provided they don't take unnecessary risks and they respond to their body's messages when it is telling them to slow down or stop doing something.

We already have one child with sickle cell disease, surely we will not have another child with sickle cell disease?

Because you and you partner carry sickle cell trait or the unusual haemoglobin, there is a chance with each and every pregnancy that you can have another child with sickle cell disease. (For more information and examples of how inheritance works see page 72–77).

Do people with sickle cell disease live to old age?

Although the complications of sickle cell disease can cause early death, people with sickle cell disease can and do live into adulthood, even old age. The type of sickle cell disease a person has can influence whether they develop complications or not, and the nature of those complications.

My child still wets the bed. Is she just lazy?


Wetting the bed is a common problem for a lot of children, especially children with sickle cell disease. Your child will probably be just as upset about it as you are. The main cause of this problem is that her kidneys do not concentrate urine very well and she passes larger than normal amounts of diluted urine. In addition, you encourage her to drink a lot of fluid so as to prevent dehydration and this adds to her passing a lot more urine. If your child is over 6 years old and still wets the bed, talk to your doctor or nurse specialist. (See page 19 for more information).

If I trust in God will my child's sickle cell disease be cured?

If you believe in God, you may be of the opinion that God gave doctors and nurses the opportunity to train, gain knowledge and skills to be able to care for your child properly. If however, you are worried that perhaps your religious beliefs and what you have been told to do in caring for your child with sickle cell disease appear to be in conflict, you should talk to your specialist nurse, GP or hospital doctor. It may be useful to visit your religious leader with your specialist nurse. She or he will be able to help you explain about sickle cell to your religious leader or spiritual elder and also learn from them how to best support you in caring for your child in future.

Sometimes what we assume will not be permissible because of our religion is not always the case and your specialist nurse together with your religious leader will help you explore these issues. Most importantly, it is advisable to talk to your doctor, GP, specialist nurse, psychologist or other health professional before deciding to stop any treatment or medication that has been recommended for your child. Giving your child daily penicillin is vital to prevent infection, and stopping this medication may endanger your child's life. You and your child should be able to practice your religion irrespective of the type of medical condition your child has. In most cases the medical treatment being given to your child does not prevent you from practising your religion.

However, your religion should be practised in a way that does not endanger your child's life.



There are many health and social care professionals as well as voluntary organisations who can help and support you and your child. 4

Other information

Health and social care workers	90
Role of sickle cell & thalassaemia centres	
Voluntary organisations	96
Glossary of terms and abbreviations	98
Useful addresses	102
Useful reading & other resources	
Useful websites	
Index	

Health and social care workers

Anaesthetist

If your child needs an anaesthetic for any operation, including certain dental treatments, it is important for the anaesthetist to know that your child has sickle cell disease. Apart from putting people to sleep for operations, anaesthetists also give advice about managing pain, including sicklerelated pain.

Audiologist

Audiologists are specialists who check hearing; they are usually based in community centres or hospitals. One of the rare complications of giving desferrioxamine (see page 54) to get rid of excess iron is hearing loss. Therefore children having this treatment need to have their hearing checked regularly by an audiologist.

Children's nurse (paediatric nurse)

Paediatric nurses are specially trained to look after children (from premature birth up to the age of 18) with acute and chronic illness. They are involved in assessing the patient's nursing needs and considering their medical, emotional and family circumstances. They plan and deliver nursing care in hospitals or other settings in conjunction with other health professionals.

Children's centre workers

Every area will now have a children's centre, which is a one-stop shop for all

children to access local health and social services and support. These centres are staffed by children's support workers.

Dentist

Children with sickle cell disease may have bone problems which affect the jaw bone and subsequently their teeth. Therefore they may need special dental care and advice. It is advisable for your child to see a dentist by the time she is 1 year old.

General practitioner

Your child's general medical practitioner (GP) needs to know that your child has sickle cell disease, because he/she is responsible for your child's medical care in the community and will refer your child to specialists when necessary. The hospital doctor usually informs your GP about your child's treatment and care during hospital admissions and outpatient clinic visits.

It is also necessary for you to inform your GP if your child has been admitted to or treated in the hospital recently. The recommended daily preventive antibiotic is penicillin, but if your child is allergic to penicillin, erythromycin will be prescribed instead starting from when your child is about 8 weeks old. It is national policy that it *must* be started by the time she is 12 weeks old (see appendix 1 on page 112). The medication is given twice a day. Do remember that if your child is ill, it is always advisable to see your GP first. Do not take your child to the hospital except in an emergency.

If you move to another area, it is important to get your child re-registered with a local Always take your child's red baby book or patient held record with you when you go to see a health professional.

GP in that area. Once you have done this your child's GP health records from birth will be transferred automatically to your new GP, so that continuity of care can be maintained.

Haematologist

Haematologists are specialist doctors who look after people with blood disorders. They, together with the paediatrician and your GP, usually manage your child's sickle cell disease. Some hospitals employ specialist paediatric haematologists.

Health visitor

Your health visitor (HV) offers health advice to help your family stay healthy. All children under the age of 5 years are seen by a HV regularly or occasionally depending on the service provided in your area. They give advice on family health matters, including diet, childhood illness, immunisations, how to help your child grow healthily and how to cope with parenthood. They, with your GP or local child health clinic doctor, will check that your child is growing and developing normally.

Although many sickle cell nurse specialists are health visitors they do not replace your family health visitor. Your family health visitor will advise you mainly about your family's general health and well-being, but most can and do advise on sickle cell and other health issues affecting any member of the family. Some areas of their work overlap with the specialist nurse/counsellor's role. The hospital clinic doctor and nurse specialist keep your health visitor informed about your child's progress, through your child's baby book or through the patient-held records available in some areas.

Therefore it is important that you take the book or records with you to the clinic, and when your child has any other medical appointments.

Hospital youth worker

Increasingly, hospitals are employing a person who works mainly with young people between 11 and 20 years of age. The aim is to have someone to promote their personal and social development with a range of informal educational activities which combine enjoyment, challenge, and learning. The four key parts of this role are to offer personal support, promote the young people's viewpoints, provide a diverse range of personal and social developmental opportunities, and promote self-esteem and optimism. Hospital youth workers support young people in their move from child to adult services.

Ophthalmologist

This is a doctor who checks peoples' eyes and vision. Ophthalmologists are based in community health clinics or hospitals. People with sickle cell disease can develop changes in their eyes which could lead to disturbance of vision. Your child may be referred for regular eye checks or only referred if there is a concern. This depends on the policy of the hospital that is looking after her. The changes in children can occur as early as 6 years old. Children receiving desferrioxamine (see page 54) need their eyes tested regularly.



Paediatrician (hospital)

Your child may be looked after by a general paediatrician, a doctor who specialises in looking after children's conditions, or a paediatric haematologist, who is a specialist in blood disorders affecting children. Who you see depends on which doctors are available in your hospital.

Paediatrician (community)

This is a doctor who is a specialist in managing long-term conditions and disability in the community. They are responsible for coordinating all necessary care, such as physiotherapy or speech and language therapy, and they communicate with social services, education and the voluntary sector, as appropriate.

Paediatric home-care nurse

Some health districts employ community children's nurses. They are trained in nursing sick children in their own home and may visit after your child is discharged from hospital but still needs some nursing care or on-going medication, for example intravenous antibiotics.

Pharmacist/chemist

The pharmacist at your local chemist dispenses prescribed medications and can give advice on a variety of health issues and minor ailments. Some large chemists have a credit card scheme where your child's regular prescribed medication details are put on computer so that when you visit the chemist you can be given advice and prompt attention.

Phlebotomist

A phlebotomist is a trained health worker who takes blood and sends it to the laboratory for testing.

Physiotherapist

A physiotherapist helps people do physical exercises to prevent any physical complications or worsening of a medical problem. Physiotherapists advise on how to keep the body working properly and your child may see one, for example, after having a stroke.

Play specialist

Play has a special function in the hospital environment. Working closely as part of the team, hospital play specialists will do the following: organise daily play and art activities in the playroom or at the child's bedside; provide play to achieve developmental goals; help children master and cope with anxieties and feelings; use play to prepare children for hospital procedures; support families and siblings; contribute to clinical judgment through their play-based observations; teach the value of play for the sick child; encourage peer-group friendships to develop; organise parties and special events.

Psychologist (clinical)

The sickle cell team may include a clinical psychologist, a specialist who can help in dealing with children's thoughts, feelings and behaviours, for example in managing pain and other symptoms, bedwetting or a strong fear of injection needles. They can also look at the child's learning ability, particularly if the child has had a stroke or is not doing as well as expected in school. The clinical psychologist could do special tests (neuropsychological assessment) to help determine whether the child needs to be referred to the educational psychologist attached to their school.

Psychologist (educational)

An educational psychologist is a specialist in helping children with schooling and learning difficulties, they will accept referrals from schoolteachers, clinical psychologists and others. They will do an educational psychological assessment and may recommend extra educational support or specialist education if the child needs it.

School health services

Once your child starts school, you will see less of the health visitor and in most areas you will not see them at all. Your child's development and health monitoring will be taken over by the school nurse and doctor. They will continue to see your child right through the school years and keep a record of your child's health, such as immunisations and development, including the information collected since your child was born.

The school nurse and doctor can help you explain your child's condition to the teachers; they can also help educate them about sickle cell disease and how to best manage your child in school.

Sickle cell nurse specialist/counsellor

Some health districts employ nurse specialists, sometimes called counsellors. These are nurses, midwives and health visitors who have had additional training in caring for people with sickle cell and other genetic disorders affecting haemoglobin. The nurse specialist also has training in genetic counselling and can advise on the risks of having another child with sickle cell disease. Such specialists may be based in a sickle cell and thalassaemia centre, community clinic, health centre, GP surgery or hospital. (See pages 102–106).

Social worker

Social workers help families learn how to cope with an illness in the family. A social worker can offer families health and social advice, including advice on housing, ill health prevention, self-care, coping with an illness in the family, income and welfare benefit entitlements. A social worker is a family carer, offering families support to help them prevent or deal with individual or family problems. Some sickle cell and thalassaemia centres have specialist social workers as part of their team, who work with parents of children with sickle cell disease and with adult clients.

Role of sickle cell and thalassaemia centres

Through the efforts of people with sickle cell disease, parents, health and other workers, the first sickle cell centre was set up in Brent in 1979. Many more centres have been set up since and they provide services for people with and 'at risk' of sickle cell, thalassaemia, G6PD and related conditions. For a list of centres and services in the UK see pages 102–106.

Most centres are part of and are funded by the National Health Service (NHS). Some are jointly funded and managed by the NHS, the local authority or a local voluntary organisation. Many of these centres are part of or work closely with the hospital haematology department.

The majority of centres are run and managed by specialist nurses or counsellors who have many years experience as nurses and may have midwifery and health visiting qualifications too. All of these staff have had specialist training in care and management of people with sickle cell and related conditions.

The team of professionals in a centre varies but often includes:

- Specialist nurses
- Medical doctors (usually a haematologist)
- Social workers
- Psychologists

Services offered include:

- Screening and genetic counselling
- Health advice
- Support for people with sickle cell, thalassaemia and related conditions
- Education for the general public about these conditions
- Information about support groups and voluntary organisations
- Housing advice
- Social services advice
- Welfare advice
- Health promotion activities through leaflets, posters, video, audiotapes, DVDs, CDs and other materials
- Training and education of health, allied and non-health professionals
- Publication of guidelines, books and other resources for professionals and lay groups
- Influencing policy-makers (e.g. government health ministers)

They also monitor the effectiveness of services provided for people with, or 'at risk' of, sickle cell and related conditions in order to ensure people get appropriate care and services in the hospital and community.

If you do not have a specialist centre or service in your area, contact the centre nearest to where you live (see pages 102–106) or one of the voluntary organisations (see pages 107) for advice on how to get access to these services. There are no strict boundaries for giving people advice or information.

Voluntary organisations

Local support groups

Sickle cell centres and hospitals that provide care for people with sickle cell disease may have patient support groups. These are made up of parents, children, young people, adults, family members and friends of people with sickle cell disease. Some interested health and social care providers are often invited to offer support if and when needed. To find out if there is a group in your area, talk to your nurse specialist, health visitor, social worker or doctor or contact one of the national voluntary organisations.

There are several voluntary organisations available to help and advise people with sickle cell disease. The main focus of these organisations is to promote a national awareness of sickle cell disease and influence health and social care purchasers and providers who buy or provide services for their local community. They also influence those who provide care for you and your child: for example, hospitals, GPs, dentists, social and welfare providers. Voluntary organisations do this in an effort to bring about positive change in caring for and helping affected individuals and their families. Some voluntary organisations visit patients whilst they are in hospital or help them re-settle when they are discharged home. They help new parents get in touch with other parents who have more experience of caring for a child with sickle cell disease. Some take children on fun trips and organise fun events, such as Christmas parties for the children and fundraising dances. The objectives of each organisation vary at a local level.

Organisation for Sickle Cell Anaemia Research (OSCAR)

This was the first voluntary organisation, which was established in 1975 by a group of parents and people with sickle cell disease. Their initial aim was to help raise funds to find a cure for sickle cell disease. Although the national OSCAR no longer exists there are local OSCARs operating nationwide: OSCAR Bristol, OSCAR Birmingham, and others.

The members of the organisation offer parents, individuals and families support. If requested, they visit people in hospital or at home. When necessary they act on behalf of and as the voice of individuals and families to make sure they get fair and equal health and social services.

The Sickle Cell Society (SCS)

The Sickle Cell Society was established in 1979 by a group of adults with sickle cell disease, parents, carers and interested health and social care professionals. Their original aim is to help improve standards of health and social care services provided for the rapidly growing number of people with sickle cell disease in the UK. The second aim is to educate health and social care professionals on how to care for their patients effectively.

The Sickle Cell Society is now the only national sickle cell voluntary organisation in the UK, and appointed regional officers for various parts of the country offer support to their local population. They also organise patient/carer conferences to help clients gain knowledge of clinical developments and to discuss health and social policies that may affect services provided for them.

The Sickle Cell Society influences policy makers and health and social care providers. It has welfare and educational funds that help parents and adult members who are experiencing financial difficulties. The Society organises a summer holiday for children with sickle cell disease once a year. For families needing additional support or experiencing additional stresses, they have developed a unique scheme which enables parents to get respite care for their child with sickle cell disease. Such a support system is often of great benefit to all members of the family.

United Kingdom Thalassaemia Society (UKTS)

This is a national organisation which offers advice and support to people with and at risk of thalassaemia.

Membership of voluntary organisations

Membership of any of these voluntary organisations is open to people with sickle cell disease, their families, friends, health and allied care professionals and members of the public who wish to offer their support in promoting the activity of the organisation.

Through these groups families get to know about any new developments and research.

Membership provides an opportunity for affected individuals and families to have an understanding of how to influence the care provided for them and enable them to have a collective voice, which is usually more powerful and effective than the voice of an individual on their own.

Many of the voluntary organisations get a lot of support and encouragement from prominent members of the community, including politicians and celebrities. Dr John Sentamu, Archbishop of York and chairman of the NHS Sickle Cell and Thalassaemia Screening Programme's steering group, Trevor Phillips OBE, Bishop Sir Wilfred Wood, Lenny Henry OBE, comedian, Trevor McDonald OBE, Floella Benjamin OBE, Professor Dame Sally C Davies, chief medical officer, Jonathan Gill (JB), singer in the boy band JLS and many others are friends and or patrons of a sickle cell voluntary organisation.

There are several other local sickle cell support groups and voluntary organisations. They generally provide support to their local community. For more information about these organisations contact them directly (addresses on page 107) or contact one of the sickle cell and thalassaemia centres listed on pages 102–106.

Remember there is strength in a collective voice. Support your local support group and/or voluntary organisation and they will be able to support you when you need them.

All Party Parliamentary Group

A more recent development is the forming of the All Party Parliamentary Group (APPG), chaired by the Rt. Hon. Diane Abbott, MP. The group aims to support the statutory and voluntary sector to ensure that effective services are provided for people with or 'at risk' of sickle cell and thalassaemia.

Glossary of terms and abbreviations

Alloimmunisation Development of antibodies against foreign material entering the body: for example, transfused blood that is not correctly matched.

Amniocentesis A method of testing the fetus in the womb. A small sample of the fluid around the fetus is taken and tested to find out which haemoglobin type the fetus has inherited.

Antibodies These are produced by the body to fight infection or to destroy anything the body does not recognise: for example, substances in unmatched donated blood.

Anaemia Insufficient red blood cells or haemoglobin.

Analgesic Painkillers, for example paracetamol.

Antipyretic A drug given to reduce fever.

Aplastic crisis This is when the bone marrow stops making new red blood cells, usually as a result of a viral infection.

Bone marrow transplant (BMT)

Bone marrow is taken from a donor and transplanted into someone with a disease, for example sickle cell disease or leukaemia.

Carrier (also see trait) A person who has inherited one usual haemoglobin and one unusual haemoglobin is said to be a carrier or to have a trait, for example sickle cell carrier.

Chelation A method used for removing iron from the body in order to prevent the iron from being deposited in the organs of the body and causing damage. It is usually given routinely if someone with sickle cell disease is having regular blood transfusions.

Crisis A term used to describe different complications of sickle cell disease but commonly used to describe the pain caused by blockage of blood vessels, which is called a 'painful crisis'.

Chromosome This is a string-like structure which carriers all the genetic codes in the body; each person has 22 pairs of non-sex chromosomes and 1 pair of sex chromosomes.

Chorionic villus sample (CVS) A method for testing the fetus in the womb: a small piece of chorion (which will develop into the afterbirth) is taken and tested to find out which type of haemoglobin the fetus has inherited.

Computerised tomography (CT) scan

A picture taken of tissues in any part of the body in order to detect damage, used especially to detect damage to the brain.

Dactylitis This is a complication involving swelling of one finger, several fingers or other parts of the hand; one toe, several toes or other parts of a foot. It is often the first sign that a child has sickle cell disease. It is more common in babies, but may occur in older children. It is rarely seen in adults.

Desferrioxamine A drug used to help the body get rid of excess iron, usually given when a child is on long-term blood transfusion.

Drip Fluid is passed into the body slowly through a small plastic tube. See also intravenous.

Enuresis Bed wetting.

Epistaxis Nose bleeds.

Fetal blood sampling (FBS) A method of testing the fetus in the womb where a small sample of blood is taken from the cord and tested to find out the type of haemoglobin the baby has inherited from the parents.

Fetus This is the baby developing in the womb before it is born.

Gene Genes are arranged like steps on the chromosomes and they determine a person's genetic make-up: for example, whether a person will be tall or short, black or white and whether he or she will inherit sickle cell from their parents.

Haematuria This is presence of blood in the urine.

Haemoglobin (Hb) Red pigment in the red blood cells which enables the cells to carry oxygen from the lungs to all the body parts to keeps the body alive.

Haemoglobin electrophoresis A blood test to determine the type of haemoglobin a person has inherited from their parents.

Haemoglobin type The type of haemoglobin inherited from both, it is determined by the genes.

Haemolytic anaemia The type of anaemia seen in sickle cell disease caused by excessive and rapid breakdown of the red blood cells. It is not the same as iron deficiency.

Hepatitis A viral infection of the liver.

In vitro fertilisation (IVF) Fertilisation of an egg by a sperm outside of the body. Children born in this way are sometimes referred to as 'test tube' babies **Intravenous** This means 'through the vein'. Fluid or medication may be given through a vein. When a small tube is left in the vein in order to give fluids this is commonly called a 'drip' because the fluid drips slowly into the vein.

Jaundice Yellow pigment in the skin or eyes caused by excessive breakdown of red blood cells and production of bilirubin.

Malaria A disease commonly found in tropical countries, carried by some mosquitoes. It can be fatal in both people with normal haemoglobin and in those with sickle cell disease.

Magnetic resonance imaging (MRI)

scans Pictures taken of any part of the body to look at tissues or organs for any damage.

Opiates Drugs obtained from the opium poppy seed and used to relieve severe pain: for example, morphine. Opiate drugs are very useful for relieving moderate to severe pain and are used with care for relieving sickle cell pain effectively. They can be addictive if they are used inappropriately for example for recreational purposes.

Osteomyelitis This is infection of the bone.

Patient-controlled analgesia (PCA)

A small pump is used to deliver pain medication into the body usually through a vein. Medication is given continuously through the PCA pump; where additional pain relief is required the patient presses a button on the pump allowing a small controlled dose of medication to enter the body. This allows the child to take part in managing their pain effectively.

Pre-implantation genetic diagnosis

(PGD) A method with in vitro fertilisation to enable a couple to have a child without a named genetic condition such as sickle cell anaemia. A woman's egg is fertilised with a man's sperm in the laboratory. A few days later the developing egg is tested for the genetic condition and if it does not have it, the fertilised egg is placed in the woman's womb with the hope that it will mature into a baby.

Prenatal diagnosis (PND) A method of testing a fetus in the womb.

Priapism A painful involuntary and persistent erection of the penis caused by sickled red blood cells blocking blood vessels in the penis and stopping blood flow.

Pump A device which pumps medicine into the body. For example, it is used to give desferal and for giving painkillers.

Red blood cell The part of the blood which acts as a storehouse for haemoglobin. Haemoglobin carries oxygen around the body and keeps the body alive.

Screening A test performed on large populations to see whether a person has a particular disorder or is a carrier for that disorder.

Sequestration Trapping and pooling of blood in a body organ for example the spleen or liver.

Sickle A sickle is a farming tool with a curved blade; it was used in the past for

cutting wheat and other crops and is still used in many developing countries for clearing vegetation. The term is used to describe 'sickled' red blood cells because under a microscope, instead of being round, these cells are often curved in the shape of a farmer's sickle.

Spleen A small organ on the left-hand side of the body, just under the rib cage. Its function is to filter the blood and help protect the body from infection, but it may have problems working properly in people with sickle cell disease.

Splenectomy An operation to remove the spleen.

Trait (also see carrier) Carrier of a genetic condition: for example, sickle cell trait. People with sickle cell trait (or carriers) do not have a disease; therefore, they do not have any symptoms.

Transcranial Doppler (TCD) scan A

special scan to see how well blood is flowing through the blood vessels in the brain

Vaso-occlusion Blockage of the blood vessels by sickled red blood cells which flow sluggishly in a part of the body. It causes mild to severe pain and is the most common cause of pain in sickle cell disease.

Useful addresses

National sickle cell & thalassaemia centres & services

Greater London

Barking & Dagenham, Havering & Redbridge

Haemoglobin Disorders Service Cedar Centre – Unit Management Office King George's Hospital Barley Lane Goodmayes Essex IG3 8YB **Tel:** 020 8970 4073 **Fax:** 020 8970 4073

Brent

Sickle Cell & Thalassaemia Centre

Central Middlesex Hospital Acton Lane London NW10 7NS **Tel:** 020 8453 2050 / 2052 **Fax:** 020 8453 2051 **Website:** www.sickle-thal.nwlh.nhs.uk

Camden & Islington

Sickle Cell & Thalassaemia Centre

Northern Health Centre 580 Holloway Road London N7 6LB **Tel:** 020 7445 8035 / 8036 **Fax:** 020 7445 8037

City & Hackney

Sickle Cell & Thalassaemia Centre

457 Queensbridge Road Hackney London E8 3TS Tel: 020 7683 4570 Fax: 020 7853 6709

Croydon

Sickle Cell & Thalassaemia Centre

316-320 Whitehorse Road Croydon CR0 2LE Tel: 020 8251 7229 Fax: 020 8251 7248

Ealing

Sickle Cell & Thalassaemia Service

Community Services – Ealing Carmelita House 21-22 The Mall Uxbridge Road London W5 2PJ **Tel:** 020 8825 8241 **Fax:** 020 8825 8755

Hammersmith & Fulham

Sickle & Thalassaemia Service

Richford Gate Primary Care Centre Richford Street London W6 7HY Tel: 020 8237 2980 Fax: 020 8237 2986

Haringey

George Marsh Sickle & Thalassaemia Centre

St Ann's Hospital St Ann's Road Tottenham London N15 3TH Tel: 020 8442 6230 Fax: 020 8442 6575

Hounslow

Sickle Cell & Thalassaemia Centre

92 Bath Road Hounslow TW3 3EL Tel: 020 8630 3363 Fax: 020 8630 3380

Newham

Sickle Cell & Thalassaemia Centre

19–21 High Street South East Ham London E6 6EN **Tel:** 020 8821 0800 **Fax:** 020 8821 0808

South East London

Sickle Cell & Thalassaemia Centre

Wooden Spoon House 5 Dugard Way Kennington London SE11 4TH Tel: 020 3049 5993 Fax: 020 3049 6069

South West London

Sickle Cell & Thalassaemia Centre

Balham Health Centre 120 Bedford Hill Balham London SW12 9HP **Tel:** 020 8700 0615 **Fax:** 020 8700 0615

Sutton & Merton

Sickle Cell & Thalassaemia Service

St Helier Hospital Wrythe Lane Carshalton Surrey SM5 1AA **Tel:** 020 8296 3371 / 2000

Waltham Forest

Sickle & Thalassaemia Centre

St James' Health Centre St James' Street London E17 7PJ **Tel:** 020 8430 7610

Outside London

Airedale (West Yorkshire)

Sickle Cell & Thalassaemia Service

Keighley Health Centre Oakworth Road Keighley West Yorkshire BD21 1SA **Tel:** 01535 606111

Birmingham Community

Sickle Cell & Thalassaemia Service

Soho Health Centre 247-251 Soho Road Handsworth Birmingham B21 9RY **Tel:** 0121 545 1655 **Fax:** 0121 241 6736

Bradford

Sickle Cell & Thalassaemia Services

Manningham Clinic Lumb Lane Bradford BD8 7SY **Tel:** 01274 730836 **Fax:** 01274 774880

Bristol

Sickle Cell & Thalassaemia Centre

256 Stapleton Road Easton Bristol BS5 0NP **Tel:** 0117 951 2200 **Fax:** 0117 951 9570 **Website:** www.bristoloscar.org

Cardiff

Sickle Cell & Thalassaemia Centre

Butetown Health Centre Loudoun Square Cardiff CF10 5UZ **Tel:** 02920 471055 **Fax:** 02920 482674

Coventry

Sickle Cell & Thalassaemia Service

Coventry & Warwickshire Hospital Site Stoney Stanton Road Coventry CV1 4FH **Tel:** 024 7624 6726

Dudley

Sickle Cell & Thalassaemia Service

Netherton Health Centre Halesowen Road Netherton Dudley DY9 9PU **Tel:** 01384 366500

East Lancashire & Cumbria

Sickle Cell & Thalassaemia Service

Edith Watson Unit Burnley General Hospital Casterton Avenue Burnley BB10 2PQ **Tel:** 01282 804487

Essex

Sickle Cell & Thalassaemia Service

St Clements Health Centre London Road West Thurrock Grays Essex RM20 3DR **Tel:** 01708 895472 **Fax:** 01708 895476

Gloucester

Sickle Cell & Thalassaemia Service

The Edward Jenner Clinical Unit Gloucestershire Royal Hospitals Foundation NHS Trust Greater Western Road Gloucester GL1 3NN **Tel:** 08454 225224 **Fax:** 08454 225273

Huddersfield

Sickle Cell & Thalassaemia Service

Princess Royal Community Health Centre Greenhead Road Huddersfield HD1 4EW **Tel:** 01484 344321

Leeds

Sickle Cell & Thalassaemia Centre

Chapeltown Health Centre Spencer Place Leeds LS7 4BB **Tel:** 0113 295 1000 **Fax:** 0113 2951018

Leicestershire

Sickle Cell & Thalassaemia Centre

Conduit St Health Centre Conduit Street Leicester LE2 OJN **Tel:** 0116 295 7009 (Switchboard) **Tel:** 0116 253 8031 (Switchboard) **Fax:** 0116 253 1568

Liverpool

Sickle Cell & Thalassaemia Centre

Abercromby Health Centre Grove Street Liverpool L8 6JJ **Tel:** 0151 708 9370

Luton

Sickle Cell & Thalassaemia Service

Marsh Farm Health Centre Purway Close MarshFarm Luton LU3 3SR **Tel:** 01582 708312 **Fax:** 01582 707309

Manchester

Sickle & Thalassaemia Centre

352 Oxford Road Manchester M13 9NL Tel: 0161 274 3322 Fax: 0161 273 7490

Milton Keynes

Sickle & Thalassaemia Service

Milton Keynes NHS Trust Whalley Drive Clinic Whalley Drive Bletchey Milton Keynes MK3 6EN Tel: 01908 660033 Tel: 01908 365501

Other informatio

Nottingham

Sickle and Thalassaemia Service

The Mary Potter Centre in Hyson Green Gregory Boulevard Hyson Green Nottingham NG7 5HY **Tel:** 0115 8838424 **Fax:** 0115 8838425

Sandwell (West Midlands)

Sickle Cell & Thalassaemia Centre

Haematology Department Sandwell Healthcare Trust Lyndon West Bromwich West Midlands B71 4HJ **Tel:** 0121 553 1831

Scotland (West of Scotland)

Sickle & Thalassaemia Genetic Counselling Service

Ferguson-Smith Centre for Clinical Genetics Regional Genetic Service Yorkhill Hospital Glasgow Scotland G3 8SJ **Tel:** 0141 201 0808 **Fax:** 0141 201 0361

Sheffield

Sickle Cell & Thalassaemia Service

Park Health Centre 190 Duke Street Sheffield S2 5QQ Tel: 0114 226 1744 Fax: 0141 226 1742

Southampton

Sickle Cell & Thalassaemia Service

Newton Health Clinic 24-26 Lyon Street Southampton SO4 0LF Tel: 02380 9002222 Fax: 02380 900213

Walsall

Sickle Cell & Thalassaemia Service

Moat Road Clinic Moat Road Walsall West Midlands WS2 2PS **Tel:** 01922 775079 / 775084

Wolverhampton

Sickle Cell & Thalassaemia Support Project

Ground Floor Office St John's House St John's Square Wolverhampton WV2 4BH Tel: 01902 444076 Fax: 01902 445322

Voluntary Organisations

Local voluntary organisations

Organisation for sickle cell anaemia research (OSCAR)

The branches of OSCAR offer a range of services. One or two offer clinical health and social care and genetic counselling services, inpatient and outpatient support.

All branches offer public health promotion, education of health allied professionals and lay groups and organise public awareness campaigns, produce and disseminate booklets, leaflets, posters, videos and other resources.

OSCAR Birmingham

22 Regent Place Jewellery Quarter Birmingham B1 3NJ Tel: 0121 2129209 Fax: 0121 2339547 Website: www.oscarbirmingham.org.uk

OSCAR Bristol

Sickle Cell & Thalassaemia Centre

256 Stapleton Road Easton Bristol BS5 ONP Tel: 0117 951 2200 Fax: 0117 951 9570 Website: www.bristoloscar.org

OSCAR Trust Limited

5 Lauderdale house Gosling Way London SW9 6JS **Tel:** 020 7735 4166

Midlands Sickle Cell & Thalassaemia Society

251–253 Rookery Road Handsworth, Birmingham B21 9PU **Tel:** 0121 212 9209

Sickle Watch

African Caribbean Cultural Centre

9 Clarenden Road London N8 0DJ Tel: 020 8888 2148 Fax: 020 8881 5204

Sickle Cell Anaemia Research Foundation (SCARF)

163a Carr Road Northolt Middlesex UB5 4RJ **Tel:** 020 8248 8316

Sickle Young Stroke Survivors

7th Floor Hannibal House Elephant and Castle London SE1 6TE **Tel:** 020 7358 4828 **Website:** www.scyss.org

Sheffield Sickle Cell & Thalassaemia Foundation (SSCAT)

Syac Business Centre

110-120 The Wicker Sheffield S3 8JD Tel: 0114 275 3209 Fax: 0114 279 6870 Email: sscatf1@btconnect.com

Apart from the voluntary organisations listed above there are several local patient/ parent support groups all over the UK. To find out if there is one near you, contact the sickle cell & thalassaemia centre or service in your area or contact any of the voluntary organisations listed.

National voluntary organisations

The Sickle Cell society

54 Station Road Harlesden London NW10 4UA **Tel:** 020 8961 7795 **Fax:** 020 8961 8346 **Email:** info@sicklecellsociety.org **Website:** www.sicklecellsociety.org

This is the only national sickle cell organisation in the UK. They employ regional officers in various locations in England. They offer a range of services, including educational materials (leaflets, books, posters, videos); advice on health, education, employment, welfare, travel, insurance; talks/ training for health, allied professionals and lay public; grants to those in financial hardship; education/ achievement awards; recreational activities/holidays for children. They contribute to national health and social policy decision-making and development of clinical care guidelines.

UK Thalassaemia Society (UKTS)

19 The Broadway Southgate London N14 6PH Tel: 020 8882 0011 Fax: 020 8882 8618 Email: office@ukts.org Website: http://www.ukts.org

This is the only thalassaemia organisation in the UK. They offer a range of services, including educational materials (leaflets, books, posters, videos); advice on health, education, employment, welfare, travel, insurance; talks/ training for health, allied professionals and lay public. They support development and publication of clinical management guidelines for health and allied professionals. They contribute to national health and social policy decision making.

Regional genetic centres in the UK

This list of regional genetic centres (RGCs) is included because not all areas of the UK have specialist sickle cell centres or services. RGCs are specialist units often within NHS hospitals. They offer information, advice and counselling for

families with or 'at risk' of any genetic condition. They enable the individual, couple and family to explore the likelihood of a condition occurring in their family. Where possible, they explain how the condition is inherited, the possible health and social implications if the condition is found in a family member and the options available to the individual when planning to have children.

RGCs generally accept referrals only from GPs, maternity units, other health and social care professionals and specialists. However, clients who have used the service before, for example during a previous pregnancy, are encouraged to contact the genetic centre directly when planning another pregnancy or at least as early as possible once the pregnancy is confirmed.

Because each RGC operates differently, it is worth discussing this with your specialist nurse/doctor, GP or health visitor, or write to the RGC nearest to where you live and ask them to send you information about the type of services they provide and how they get referrals.

Greater London

North East Thames Regional Genetics Centre

Institute of Child Health The Hospital for Sick Children Great Ormond Street London WC1N 3JH **Tel:** 020 7762 6845/6831/6856

North West Thames Regional Genetics Centre

The Kennedy Galton Centre Northwick Park Hospital Watford Road Harrow, Middlesex HA1 3UJ **Tel:** 020 7813 8141

South East Thames Regional Genetics Centre

Paediatric Research Unit Guy's Tower Block Guy's Hospital St Thomas' Street London SE1 9RT **Tel:** 020 7188 2582

South West Thames Regional Genetics Centre

Genetics Centre St George's Hospital Blackshaw Road London SW17 0QT **Tel:** 020 8725 5297/3343

Pre-implantation Genetic Diagnosis

Provides pre-implantation genetic diagnosis (PGD) for sickle cell anaemia

Guy's and St Thomas' Centre for Pre-implantation Genetic Diagnosis Assisted Conception Unit 4th Floor Thomas Guy House Guy's Hospital St Thomas Street London SE1 9RT **Tel:** 020 7811 0504

Outside London

East Anglia Regional Genetics Service

Department of Clinical Genetics Box 134 Addenbrooke's Hospital NHS Trust Hills Road Cambridge CB2 2QQ

Northern Region Genetics Service

19/20 Claremont Place Newcastle-upon-Tyne NE2 4AA

Regional Cytogenetic Laboratory

Birmingham Heartlands Hospital Bordsley Green East Birmingham B9 5ST

Regional Genetics Service

Royal Liverpool Hospital Prescott Street Liverpool L7 8XP

West of Scotland Region Genetics Service

Duncan Guthrie Institute of Medical Genetics Yorkhill Glasgow G3 8SJ

Other useful contacts

Antenatal Results & Choices (ARC)

73 Charlotte Street London W1T 4PN **Tel:** 020 7631 0285 **Website:** www.arc-uk.org

ARC provides support for women and couples making choices about an at-risk

pregnancy; considering such issues as having prenatal diagnosis (testing the baby in the womb); making a decision about an affected pregnancy; deciding to terminate or not terminate an affected pregnancy.

Anthony Nolan Bone Marrow Trust

Unit 2–3, Heathgate Place 75 Agincourt Road London NW3 2NU

Tel: 0207 284 1234 Website: www.anthonynolan.org

When a child with sickle cell disease is to have a bone marrow transplant, there needs to be a perfect match. This organisation keeps a register of bone marrow donors nationwide and may be able to help find a matching donor, not just for those with sickle cell but also for those with other genetic conditions and those with malignant conditions such as leukaemia.

African-Caribbean Leukaemia Trust (ACLT)

Southbridge House, Southbridge Place Croydon Surrey CR0 4HA Tel: 0208 240 4480 Fax: 0208 240 4481 Email: info@aclt.org Website: www.aclt.org

This organisation was set up by the parents of Daniel DeGaille a black child who developed leukaemia and could not find a matched donor because there were few black people on the register. The couple campaigned to encourage more black people to become bone marrow donors so that it would become possible for more black people to get a perfect match. They are linked to the Anthony Nolan Trust and help maintain a national register of ethnic minority donors.

NHS Sickle Cell and Thalassaemia Screening Programme

Division of Health and Social Care Research King's College London School of Medicine 6th Floor Capital House 42 Weston Street London SE1 3QD **Tel:** 020 7848 6634 **Fax:** 020 7848 6620 **Website:** www.sct.screening.nhs.uk

The NHS Sickle Cell and Thalassaemia Screening Programme was set up in England in 2001. It is the first linked antenatal and newborn screening programme and it aims to support people to make informed choices during pregnancy and before conception; to improve infant health through prompt identification of affected babies; provide high quality and accessible care throughout England and promote greater understanding and awareness of the disorders and the value of screening.

The Programme collects anonymous data on the uptake and coverage of its screening programme to ensure it is being delivered safely and efficiently.

Useful reading & other resources

Anie, K and Fotopoulos, C (1998) *Coping* with Sickle Cell Disease and Pain: A selfhelp Manual for Children London: Brent Sickle Cell & Thalassaemia Centre ISBN: 0 9531902 3 4

Anie, K and Fotopoulos, C (1998) Coping with Sickle Cell Disease and Pain: A selfhelp Manual for Adults ISBN: 0 95319021 8

NHS Sickle Cell and Thalassaemia Screening Programme & Sickle Cell Society 2nd Edition (2010) *Sickle cell disease in childhood: Standards and guidelines for clinical care* ISBN: 0-9554319-7-2 Can be downloaded at: www.sct.screening.nhs.uk

The Brent Sickle Cell & Thalassaemia Centre. (2013) *A day in the life of children with sickle cell disease*. An educational film production by 2Production Creative Media Agency, London. Further information available at: www.sickle-thal.nwlh.nhs.uk, www.sct.screening.nhs.uk and www.2productionfilms.com

Useful websites

Brent Sickle Cell & Thalassaemia Centre website www.sickle-thal.nwlh.nhs.uk

Genetic Alliance: www.geneticalliance.org (A consumer organisation with a directory of support groups catalogued according to organisation, disease or service)

Health Protection Agency: www.hpa.org.uk

How stuff works (Life Sciences Section): www.howstuffworks.com

National Travel Health Network and Centre (NATHNAC): www.nathnac.org

NHS Choices: www.nhs.uk/Pages/homepage.aspx

NHS Antenatal & Newborn Sickle Cell & Thalassaemia Screening Programme www.sct.screening.nhs.uk

NW London Sickle Cell & Thalassaemia Managed Clinical Network www.haemoglobinopathy.org/

Sickle Cell Society: www.sicklecellsociety.org

South Thames Sickle Cell and Thalassaemia Network www.ststn.co.uk

United Kingdom Thalassaemia Society: www.ukts.org

Website for advice on employment issues

www.careerbuilder.com

Appendix 1

National standards for the care of children with sickle cell disease

Standards and clinical guidelines for the care of children with sickle cell disease were first published in 2007 and revised in 2010 to ensure that all children receive the best possible care wherever they live. The standards that every hospital should meet are as follows. If your child does not get offered this treatment, be sure to let your GP or hospital know.

Penicillin prophylaxis

- i) 90% of infants should have been offered and prescribed penicillin (or an alternative antibiotic) by 3 months of age.
- ii) 99% of infants should have been offered and prescribed penicillin (or an alternative antibiotic) by 6 months of age.
- iii) If parents refuse this recommended treatment it should be recorded.

Pneumococcal immunisation

 95% should be given Pneumovax (special vaccination recommended for children with sickle cell disease) at 2 years of age (between 24–27 months) and every 5 years thereafter.

Transcranial Doppler scanning (TCD)

 90% of children with sickle cell disease (HbSS and HbS/β0 thalassaemia specifically) should be offered annual TCD scans from the age of 2–16 years. ii) 99% of specialist centres where the Specialist Haemoglobinopathy Team (SHT) are based should have the capability of offering annual TCD scans to children with sickle cell disease.

Follow-up and failsafe arrangements

The SHT, in conjunction with local paediatric units, should have continuing responsibility for all children with sickle cell disease identified by the newborn screening programme, and should maintain a list of all the children they are responsible for.

100% of babies identified are to be registered at the paediatric unit of the local acute hospital by 8 weeks of age and managed by the Local Haemoglobinopathy Team (LHT). This LHT must have links with an SHT to ensure that any major complications can be managed by the appropriate team of health carers at the specialist centre and that the SHT offer the child an annual care review.


All SHTs and LHTs should have robust follow-up arrangements to identify and follow up any child who does not attend their hospital appointments. They should also have the capability to track children who have moved out of the area in order to make appropriate handover arrangements.

(NB: this is the reason why hospital nurses and doctors make every effort to contact parents when a child misses even one clinic outpatient appointment. It is very important for parents to cancel any unwanted appointment and make another appointment)

Data collection

- (i) Anonymous data for 95% of children with sickle cell disease under the age of 5 should be submitted to the NHS Sickle Cell and Thalassaemia Screening Programme. The information submitted will not contain the child's personal details therefore the consent of a parent or guardian is not required.
- ii) 90% of children with sickle cell disease whose parents have been offered information about the National Haemoglobinopathy (sickle cell & thalassaemia) register (NHR) and have given consent for their child's details to be included on the NHR should have their details on the register by the end of 2010.

To see the full national sickle cell children's care standards visit www.sct.screening.nhs.uk/ standardsandguidelines



Index	Page
Α	
Addresses – useful	102
Adolescence	65
Amniocentesis	78
Anaemia	17
Analgesics	42
В	
Bed wetting (enuresis)	19
Blood	
- tests and their meaning	56
– transfusions	51
Bone	
– avascular necrosis	45
– infection (osteomyelitis)	46
– marrow transplant (BMT)	55
С	
Chest infection/chest syndrome	45
Child-minders and other carers	28
Chorionic villus sample	78
Circumcision	84
Cold and heat	23
Contact between GP and hospital clinic	90
Crisis (see sickle cell)	19
D	
Dactylitis (hand-foot syndrome)	17,19
Dehydration (inadequate fluids)	13,42
Desferrioxamine (Desferal)	54
Developments in sickle cell	54
Diet and nutrition	20

Enuresis (see bed wetting)1Eye problems4FFeelings- family relationships6- support in pregnancy7Fever7- checking for4- what to do4- getting medical help in an emergency4Fluids (water)7	80 9 17 52 71 10 11 18
Eye problems4FFeelings- family relationships- family relationships- support in pregnancy7Fever- checking for- what to do- getting medical help in an emergency4Fluids (water)	17 52 71
Eye problems4FFeelings- family relationships- family relationships- support in pregnancy7Fever- checking for- what to do- getting medical help in an emergency4Fluids (water)	52 71
Feelings- family relationships6- support in pregnancy7Fever7- checking for4- what to do4- getting medical help in an emergency4Fluids (water)4	'1 10
- family relationships 6 - support in pregnancy 7 Fever 7 - checking for 4 - what to do 4 - getting medical help in an emergency 4 Fluids (water) 4	'1 10
- support in pregnancy 7 Fever 7 - checking for 4 - what to do 4 - getting medical help in an emergency 4 Fluids (water) 4	'1 10
- support in pregnancy 7 Fever 7 - checking for 4 - what to do 4 - getting medical help in an emergency 4 Fluids (water) 4	40 41
- checking for4- what to do4- getting medical help in an emergency4Fluids (water)4	1
- what to do 4 - getting medical help in an emergency 4 Fluids (water) 4	1
 – getting medical help in an emergency Fluids (water) 	
Fluids (water)	8
– importance of 2	23
Folic acid 1	8
G	
Gallstones 4	6
Gene therapy 5	6
Genetics Centres (regional) 10)8
Glossary of terms 9	98
Н	
Haemoglobin test 5	6
Hand foot syndrome (see dactylitis) 1	7
Harmattan 3	33
Headaches 2	25
Health and social care workers 9	90
Hospital Admission 4	18
Hydroxyurea 5	5

26
26
23
71
32
31
51
80
54
22
18
17,31
48
43
41
42
83
112
19
29

0	
Operations (surgery)	53
Outpatient clinics	34
Ρ	
Pain	
- effect of sickle cell disease	19
– sickle cell pain crisis	19
– managing pain (at home)	42
– managing pain (in hospital)	50
Penicillin	27
Priapism (painful erection of penis)	46
Practical issues	66
Pregnancy	
– future births	71
– testing the unborn baby	78
Pre-implantation genetic diagnosis (PGD)	80
Prenatal diagnosis (PND)	78
Q	
Questions parents often ask	81
R	
Religion	
– and diet	22
– and having blood	53
 and cure of my child 	86
– and witchcraft	85
Routine medication	26
S	
Scan – MRI and CT	58

School and education	29
Screening (Centres)	102
Self-help manual	111
Sickle cell centres and services	102
Sickle cell	
– carrier (trait)	16
– crisis	12
– disease	14
– pain	19
– trait and other traits	16
Social care	70
Spleen	
– enlargement	18
- sequestration and operations	45
Stroke	47
Т	
Taboos	62
Tests (blood and others)	56
Thermometers	40
Tonsils	53
Travelling	31
V	
Vaccinations / immunisations	
– general childhood	26
– others	26
– travel	32
Vitamins	22
Voluntary organisations	107

W	
Websites	112
Welfare rights	70
Working parents	67
X	
X-rays	57

Notes and importan	t phone numbers

Design & production by: Straightedge Design www.straightedge.co.uk



Screening Programmes

Sickle Cell & Thalassaemia

ISBN 0 9531902 9 3